

Selected FoodPrice Watch

(JULY 2024)

Report Date: August 2024

CONTENT

xecutive Summary	.4
Лethodology	3
lational6	6
North CentralS	9
North East	10
North West1	l1
outh East	.2
outh West1	.3
outh-South	L4
Appendix1	.5
Contact1	.7

EXECUTIVE SUMMARY

Selected Food Price Watch for July 2024 shows that the average price of 1kg beans brown (sold loose) stood at N2,444.81. This indicates a rise of 262.98% in price on a year-on-year basis from N673.53 recorded in July 2023 and a 6.63% rise in price on a month-on-month basis from N2,292.76 in June 2024. Agric eggs medium size (12 piece) experienced significant price increases year on year by N2,170.17% from N1,006.64 in July of last year (2023) to N 1,935.69 in June 2024. On a month-on-month basis, the average price of this item rose by 12.11% from N 1,935.69 in June 2024. There was also a notable price increase of Tomato 1kg by 203.57% on a year-on-year basis from N557.96 in July 2023 to N1,693.83 in July 2024. On a month-on-month basis, it decreased by -26.43% from N 2,302.26 in June 2024.

Furthermore, the average price of 1kg Garri white sold loose went up by 167.98% on a year-on-year basis from N 429.89 in July 2023 to N 1,151.79 in July 2024, while there was an increase of 1.43% on a month-on-month basis. Also, the average price of 1kg of Yam tuber increased by 234.23% on a year-on-year basis from N 539.41 in July 2023 to N 1,802.84 in July 2024. On a month-on-month basis, it decreased by -10.82% from N 2,021.55 in June 2024 to N 1,802.84 in July 2024.

The state profile analysis in July 2024 reveals that the highest average price of 1kg of Bean Brown (sold loose) was recorded in Rivers state at N 3,070.96 while the lowest was in Adamawa state at N 1,532.23. The highest average price of 1kg of Tomato was recorded in Osun at N 3,000 while the lowest was in Kaduna State at N761.45. Regarding the average price of 1kg of yam tuber, Kwara state recorded the highest price at N 3,894.08, while Adamawa recorded the lowest price at N742.95. Gombe recorded the highest average price of 1kg Garri white sold loose at N1,624.72, while the lowest was reported in Taraba at N 892.98.

Also, analysis by zone showed that the average price of Bean Brown (sold loose) was highest in the South south at N 3,032.86, followed by the Northcentral at N 2,869.95, while the Northwest recorded the lowest average price at N1,732.71. The average price of 1kg of Tomato was highest in the Southwest and the South-south at N 2,366.67 and N2,070.18, respectively, while the lowest was recorded in the North-West at N 899.27. The South-west recorded the highest average price of 1kg of Yam tuber at N2,357.02, followed by the south south at N 2,304.25, while the lowest was recorded in the North-east at N 1,018.60. The South east and the North-East recorded the highest average price of 1kg of Garri White sold loose at N 1,197.59 and N1,194.52, respectively, while the lowest was recorded in the South south at N1,111.73.

METHODOLOGY

Fieldwork is done solely by over 700 NBS Staff in all States of the federation supported by supervisors who are monitored by internal and external observers.

Prices are collected across all the 774 local government across all the States and the FCT from 10,000 respondents and locations. the CPI is calculate using the weight derived from household consumption expenditure on goods and services and the actual prices of goods and services collected from the field.

The average of all these prices is reported for each state and the total average for the states is the average for the country.

NBS audit team subsequently conducts randomly selected verification of prices recorded.

-National







JULY 2023

Tomato



N1,693.83



Lowest Price



Kaduna (N761.45)



Rice local sold loose



Kogi (N2672.54)

Highest Price

N653.49 $\frac{\text{YoY} = 170.34\%}{\text{YoY}}$

JULY 2023



N1,766.64



Lowest Price



Benue (N1184.53)



JUNE 2024

Beans brown, sold loose





N673.53 YoY = 262.98%

JULY 2023



N2,444.81

1KG JULY 2024 **Lowest Price**



Adamawa (N1532.23)



MoM = 6.63%

N2,292.76

JUNE 2024

Yam Tuber






Highest Price

YoY = 234.23%

JULY 2023



N1,802.84

IKG
JULY 2024





Adamawa (N742.95)



MoM = -10.82%



JUNE 2024



-National







YoY = 153,37%

JULY 2023

Onion Bulb



N1,273.75

🛕 1KG

JULY 2024

Lowest Price



Adamawa (N450)

MoM = -17.70%

N1,547.78

JUNE 2024

Beef, boneless

Highest Price



Osun (N6793.74)

N2,758.13

YoY = 97.27%

JULY 2023



N5,441.07

🚹 1KG **JULY 2024**

Lowest Price



Adamawa (N4415.55)



MoM = 0.75%

JUNE 2024

Bread sliced 500g

Highest Price



YoY = 118.98%

Rivers (N1846.11)

N651.78

JULY 2023

JULY 2023



N1,427.25

1 Loaf

JULY 2024

Lowest Price



Yobe (N871.01)



MoM = 3.35%

JUNE 2024

Palm oil: 1 bottle

Highest Price



Ogun (N2811.11)

YoY = 53.52%

🛕 1 Litre **JULY 2024**

Lowest Price



Niger (N1147.57)

MoM = 0.71%



JUNE 2024



-National



Wheat flour: prepacked (golden penny 2kg)







JULY 2023





2KG **JULY 2024**



MoM = 3.23%

N3,157.75

JUNE 2024





N429.89















Taraba (N892.98)



JUNE 2024







N2,012.90

1KG

Beans brown, sold loose



N2,869.95

7 1KG

Rice local sold loose



N1,796.88

T 1KG


Bread sliced 500g



N1,389.47

1 Loaf

Yam Tuber



N2,23<u>4.7</u>1

🔼 1KG

Palm oil: 1 bottle



1 Litre

Beef, boneless



N5,862.31

▲ 1KG

Onion bulb



N1,211.87

1KG

Gari white, sold loose



IAL BUREAU OF STATISTICS

Wheat flour: prepacked (golden penny 2kg)



- NORTH EAST



Tomato N1,137.12

🚹 1KG

Beans brown, sold loose



🛕 1KG

Rice local sold loose




1KG

Bread sliced 500g



1 Loaf

Yam Tuber



N1,018.60



Palm oil: 1 bottle



1 Litre

Beef, boneless





Onion bulb



N790.17



Gari white, sold loose



NATIONAL BUREAU OF STATISTICS

Wheat flour: prepacked (golden penny 2kg)



- NORTH WEST





Rice local sold loose



N1,732.71 ▲ 1KG

Bread sliced 500g



Palm oil: 1 bottle



1 Litre



Wheat flour: prepacked (golden penny 2kg)





Yam Tuber



🔼 1KG **Beef, boneless**



Gari white, sold loose



rbs NAL BUREAU OF STATISTICS

- SOUTH EAST





1KG

Beans brown, sold loose



Bread sliced 500g Rice local sold loose



1 Loaf

N1,736.11 1KG

Yam Tuber

N1,544.46



1 Litre

Onion bulb





Gari white, sold loose

🔼 1KG



IAL BUREAU OF STATISTICS

Wheat flour: prepacked (golden penny 2kg)



- SOUTH WEST



Tomato






Rice local sold loose



📥 1KG

Yam Tuber



N2,357.02



Beef, boneless



N6,092.35

Gari white, sold loose



Beans brown, sold loose



▲ 1KG

Bread sliced 500g



N1,390.61



Palm oil: 1 bottle



1 Litre

Onion bulb



Wheat flour: prepacked (golden penny 2kg)





- SOUTH SOUTH





Rice local sold loose





Yam Tuber



Beef, boneless



Gari white, sold loose



Beans brown, sold loose



Bread sliced 500g



Palm oil: 1 bottle



Onion bulb



Wheat flour: prepacked (golden penny 2kg)



APPENDIX

ITEM LABEL	NORTH CEN- TRAL	NORTH EAST	NORTH WEST	SOUTH EAST	SOUTH SOUTH	SOUTH WEST
Agric eggs medium size	2,755.53	1,870.53	1,795.75	2,303.77	2,173.00	2,109.54
Agric eggs(medium size price of one)	194.71	166.76	169.67 196.46		191.25	194.63
Beans brown, sold loose	2,869.95	1,967.44	1,732.71 2,600.45		3,032.86	2,539.20
Beans:white black eye. sold loose	2,830.56	1,873.07	1,725.98	2,391.59	2,888.30	2,171.79
Beef Bone in	5,249.59	3,499.40	3,785.31	3,698.80	5,522.00	5,236.85
Beef, boneless	5,862.31	4,591.81	4,679.01	5,954.33	5,608.93	6,092.35
Bread sliced 500g	1,389.47	1,164.89	1,331.90	1,620.28	1,720.73	1,390.61
Bread unsliced 500g	1,398.01	1,166.07	1,292.28	1,277.43	1,643.48	1,224.84
Broken Rice (Ofada)	1,844.27	1,812.65	1,402.68	1,912.74	2,418.89	2,956.30
Catfish (obokun) fresh	3,384.59	2,980.59	3,436.22	4,059.76	5,521.61	4,368.10
Catfish :dried	4,672.86	4,804.22	3,650.24	7,715.81	5,511.93	5,056.65
Catfish Smoked	3,754.73	5,061.98	3,075.32	3,922.33	4,869.80	3,787.03
Chicken Feet	3,461.68	1,601.90	2,925.72	2,856.21	3,921.45	3,826.25
Chicken Wings	4,559.56	2,723.77	2,769.26	3,548.01	4,703.94	4,823.61
Dried Fish Sardine	4,134.50	4,786.84	3,417.87	6,046.68	3,800.40	4,088.67
Evaporated tinned milk carnation 170g	721.02	853.50	690.12	722.32	836.67	678.89
Evaporated tinned milk(peak), 170g	759.25	944.07	761.61	926.14	1,000.14	757.95
Frozen chicken	5,720.37	4,825.79	4,482.45	7,189.33	5,311.67	5,427.85
Gari white, sold loose	1,112.94	1,194.52	1,187.62	1,197.59	1,111.73	1,114.47
Gari yellow, sold loose	1,137.81	1,240.63	1,237.90	1,289.10	1,195.06	1,233.57
Groundnut oil: 1 bottle, specify bottle	2,392.18	2,156.63	2,333.43	2,845.38	2,862.17	3,531.67
Iced Sardine	3,148.71	3,272.70	2,877.99	3,916.20	4,006.16	3,159.45
Irish potato	1,965.90	1,404.01	1,230.72	1,499.64	2,149.80	2,450.00
Mackerel : frozen	3,266.98	3,732.62	2,831.05	5,050.54	4,773.89	4,007.08
Maize grain white sold loose	1,032.99	870.68	869.09	1,265.39	1,159.74	1,043.33
Maize grain yellow sold loose	1,015.52	886.78	883.30	1,258.45	1,191.83	1,064.00
Mudfish (aro) fresh	3,247.58	2,991.53	3,217.61	3,609.46	5,034.47	4,483.66
Mudfish : dried	3,636.94	4,708.77	3,218.66	6,948.60	4,325.95	4,878.55
Onion bulb	1,211.87	790.17	832.43	1,142.01	1,900.36	1,827.58
Palm oil: 1 bottle, specify bottle	1,749.12	1,519.29	1,779.51	1,785.21	1,867.45	2,450.58
Plantain(ripe)	1,142.25	873.80	1,220.91	1,548.52	2,158.41	2,154.26
Plantain(unripe)	1,101.01	846.20	1,304.23	1,444.20	2,091.75	1,875.88
Rice agric sold loose	1,763.67	1,841.93	1,395.19	1,790.32	1,887.85	1,926.46
Rice local sold loose	1,796.88	1,800.09	1,518.49	1,736.11	1,850.54	1,928.94
Rice Medium Grained	2,000.39	1,865.54	1,540.43	1,857.16	1,856.87	1,972.30
Rice, imported high quality sold loose	2,463.77	2,024.70	1,818.59	2,400.67	2,218.57	2,271.63
Sweet potato	1,059.68	586.56	582.27	644.82	1,771.80	1,173.43
Tilapia fish (epiya) fresh	3,164.32	2,367.61	2,980.20	5,198.93	4,414.38	4,218.31
Titus:frozen	3,593.43	3,404.90	4,595.73	4,974.09	4,729.14	3,856.60
Tomato	2,012.90	1,137.12	899.27	1,768.56	2,070.18	2,366.67
Vegetable oil:1 bottle,specify bottle	2,419.27	2,034.60	2,121.47	2,558.23	2,281.05	3,541.79
Wheat flour: prepacked (golden penny 2kg)	3,670.67	2,955.11	3,136.25	3,049.80	3,646.94	3,017.26
Yam tuber	2,234.71	1,018.60	1,322.93	1,544.46	2,304.25	2,357.02

	Average		Average				
Items Label			of Jul-24	MoM	YoY	Highest	Lowest
Agric eggs medium size	1,006.64	1,935.69	2,170.17	12.11	115.59	Niger (2993)	Katsina (1720.98)
Agric eggs(medium size price of	00.04	160 =1	10=10	0.0=	00.01	(Dorno (452 (6)
one)	93.01	168.51	185.10	9.85			Borno (153.46)
Beans brown, sold loose	673.53	2,292.76	2,444.81	6.63		Rivers (3070.96)	Adamawa (1532.23)
Beans:white black eye. sold loose	652.61	2,153.87	2,309.53	7.23		Bayelsa (2952.08)	Adamawa (1462.12)
Beef Bone in	2,128.19	4,459.52	4,521.29	1.39	112.45	Niger (6225.99)	Gombe (3256.72)
Beef,boneless	2,758.13	5,400.54	5,441.07	0.75	97.27	Osun (6793.74)	Adamawa (4415.55)
Bread sliced 500g	651.78	1,378.34	1,427.25	3.55		Rivers (1846.11)	Yobe (871.01)
Bread unsliced 500g	607.27	1,289.13	1,335.83	3.62		Bayelsa (1678.57)	Yobe (859.29)
Broken Rice (Ofada)	679.22	1,828.84	2,038.36	11.46	200.11	Lagos (3215.69)	Adamawa (1271.96)
Catfish (obokun) fresh	1,761.38	3,615.19	3,926.12	8.60		Rivers (5899.23)	Gombe (2591.66)
Catfish :dried	2 , 559.26	4 , 748.86	5 , 110.20	7.61		Abia (8306.41)	Zamfara (3428)
Catfish Smoked	2,108.93	3,739.52	4 , 046.89	8.22	91.89	Yobe (6387.18)	Sokoto (2816.83)
Chicken Feet	1,234.71	3,088.80	3,110.55	0.70	151.93	Niger (5686.39)	Taraba (1075)
Chicken Wings	1,566.20	3,756.89	3,852.70	2.55	145.99	Niger (5958.71)	Adamawa (2050)
Dried Fish Sardine	2,181.12	4,006.47	4,301.50	7.36	97.22	Nasarawa (7166.48)	Niger (2889.47)
Evaporated tinned milk carnation							
170g	401.68	720.26	748.75	3.96	86.41	Edo (900)	Lagos (550)
		_	_			Akwa Ibom	
Evaporated tinned milk(peak), 170g		801.49	851.07	6.19	75.19	(1031.25)	Abuja (654.83)
Frozen chicken	3,098.34	5,240.60	5,425.90	3.54	75.12		Gombe (4261.74)
Gari white, sold loose	429.89	1,135.51	1,151.79	1.43	167.93	Gombe (1624.72)	Taraba (892.98)
Gari yellow,sold loose	459.70	1,213.98	1,218.68	0.39	165.10	Gombe (1691.15)	Taraba (858.49)
Groundnut oil: 1 bottle, specify bot-		6 0			•		
tle	1,419.79	2,564.89	2,665.11	3.91	87.71	Osun (3900)	Adamawa (1670)
Iced Sardine	1 906 00	2.450.40	2.262.40	6 12	86.16	Akwa Ibom	72mf2r2 (2125 21)
	1,806.00	3,159.10	3,362.10	6.43		(4376.81)	Zamfara (2405.34)
Irish potato Mackerel : frozen	643.47	2,423.27	1,781.01	- 26.50			Kebbi (1139.47)
	1,803.23	3,617.59	3,865.42	6.85			Katsina (2635)
Maize grain white sold loose	536.74	1,002.22	1,029.30	2.70	91.77	Kwara (1321.69)	Adamawa (722.28)
Maize grain yellow sold loose	537.36	1,024.69	1,038.91	1.39		Kwara (1312.39)	Taraba (744.75)
Mudfish (aro) fresh	1,611.84	3,477.68	3,739.50	7.53		Oyo (5842.8)	Benue (2226)
Mudfish : dried	2,438.01	4,288.77	4,492.21	4.74		Abia (7814.24)	Plateau (2793.04)
Onion bulb	502.73	1,547.78	1,273.75	- 17.70	153.37	Oyo (2125.69)	Adamawa (450)
Palm oil: 1 bottle, specify bottle	1,208.62	1,842.27	1,855.42	0.71		Ogun (2811.11)	Niger (1147.57)
Plantain(ripe)	585.78	1,417.13	1,497.39	5.66	155.63	Oyo (2669.36)	Plateau (746.06)
Plantain(unripe)	549.94	1,325.63	1,430.83	7.94		Edo (2228.62)	Adamawa (575)
Rice agric sold loose	706.59	1,735.88	1,756.79	1.20	148.63	Gombe (2129.78)	Kano (1271)
Rice local sold loose	653.49	1,702.74	1,766.64	3.75		Kogi (2672.54)	Benue (1184.53)
Rice Medium Grained	699.06	1,831.49	1,844.32	0.70	163.83	Kogi (2823.48)	Kano (1454.07)
Rice,imported high quality sold	0.6), I, (06)
loose	869.77	2,104.15	2,191.06	4.13		Kwara (3065.87)	Yobe (1753.86)
Sweet potato	339.63	976.96	970.50	- 0.66	185.75	Delta (1819.44)	Adamawa (350)
Tilapia fish (epiya) fresh	1,437.84	3,389.29	3,648.87	7.66		Ebonyi (6077.38)	Taraba (1800)
Titus:frozen	1,959.41	3 , 802.00	4 , 165.90	9.57	112.61	lmo (5168.95)	Taraba (2850)
Tomato	557.96	2,302.26	1,693.83	- 26.43	203.57	Osun (3000)	Kaduna (761.45)
Vegetable oil:1 bottle, specify bottle	1,365.17	2,405.14	2,478.95	3.07	81.59	Osun (3815.74)	Yobe (1808.22)
Wheat flour: prepacked (golden							
penny 2kg)	1,419.14	3 , 157.75	3,259.82	3.23			Plateau (2264.35)
Yam tuber	539.41	2,021.55	1,802.84	- 10.82	234.23	Kwara (3894.08)	Adamawa (742.95)

CONTACT



National Bureau of Statistics

Head Office

No 1, Wole Olanipekun Street, Formerly, Plot 762 Independence Avenue Off Constitution Avenue, CBD, Abuja, F. C. T.

Mr. Ichedi S.J

Information Desk

Head, Communication & Public Relations Department (C&PRD) Phone: +2348037051701 sjichedi@nigerianstat.gov.ng

Moses Mathew

Statistical Information Officer

Phone: +2347069071157 matmoses@nigerianstat.gov.ng

Dr A.A. Ayo

Head Prices Division

Phone: +2348036082904 anthonyayo@nigerianstat.gov.ng



@nbs_nigeria



NBSNigeria



nbs_nigeria

