

Selected FoodPrice Watch

(DECEMBER 2023)

Report Date: January 2024

CONTENT

xecutive Summary	.4
Лethodology	3
lational6	6
North CentralS	9
North East	10
North West1	l1
outh East	.2
outh West1	.3
outh-South	L4
Appendix1	.5
Contact1	.7

EXECUTIVE SUMMARY

Selected Food Price Watch for December 2023 shows that the average price of 1kg Rice local sold loose stood at N917.93. This indicates a rise of 81.35 percent in price on a year-on-year basis from N506.17 recorded in December 2022 and 5.85% rise in price on a month-on-month basis from N867.18 in November 2023. The average price of 1kg of Beef boneless increased by 32.38% on a year-on-year basis from N2,377.29 in December of last year (2022) to N3,146.94 in December 2023. On a month-on-month basis, the average price of this item increased by 3.88% from N3,029.50 in November 2023. The average price of 1kg of Beans brown (sold loose) rose by a 48.54% on a year-on-year basis from N586.14 in December 2022 to N870.67 in December 2023. On a month-on-month basis, it increased by 3.79% from N838.85 in November 2023.

Similarly, the average price of 1kg onion bulb rose by 122.94% on a year-on-year basis from N435.93 in December 2022 to N971.86 in December 2023, while there was an increase of 42.13% on a month-on-month basis. In addition, the average price of 1kg of Tomato rose by 77.60% on a year-on-year basis from N458.42 in December 2022 to N814.16 in December 2023. On a month-on-month basis, it increased by 7.32% from N758.65 in November 2023 to N814.16 in December 2023.

The state profile analysis in December 2023 reveals that the highest average price of 1kg of Rice local sold loose was recorded in Abuja state with N1,250 while the lowest was recorded in Zamfara state with N696.55. The highest average price of 1kg of Beef boneless, was recorded in Osun State with N3, 981.04, while the lowest was recorded in Gombe State with N2,600.00. In terms of the average price of 1kg of Beans brown (sold loose), Akwa-Ibom state recorded the highest price with N 1,120.92, while Jigawa recorded the least price with N586.04. Osun state recorded the highest average price of 1kg of Beef boneless with N 3,981.04, while the lowest was reported in Gombe with N 2,600. The highest average price of 1kg of Tomato was recorded in Delta with N1,461.87, while the least average price was recorded in Borno with N390.5.

Also, analysis by zone showed that the average price of 1kg Rice local sold loose was highest in the South-West with N987.88, followed by the North-Central with N940.91, while the North-West recorded the lowest average price with N858.00. The average price of 1kg of Beef boneless was highest in the South-East and South-West with N3,675.24 and N3,586.77, respectively, while the lowest was recorded in the North-East with N2,678.74. The South-East recorded the highest average price of 1kg of Beans brown (sold loose) with N1,048.54, followed by the South-West with N1,013.35, while the lowest was recorded in the North-West with N675.54. The South-South and South-East recorded the highest average price of 1kg onion bulb with N1,310.47 and N1,065.83, respectively, while the lowest was recorded in the North-East with N657.84. Meanwhile, South-South had the highest average price of 1kg of Tomato with N1,327.98, followed by the South-West with N1,068.17, while the lowest was recorded in the North-West with N460.64.

METHODOLOGY

Fieldwork is done solely by over 700 NBS Staff in all States of the federation supported by supervisors who are monitored by internal and external observers.

Prices are collected across all the 774 local government across all the States and the FCT from 10,000 respondents and locations. the CPI is calculate using the weight derived from household consumption expenditure on goods and services and the actual prices of goods and services collected from the field.

The average of all these prices is reported for each state and the total average for the states is the average for the country.

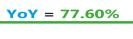
NBS audit team subsequently conducts randomly selected verification of prices recorded.

-National









Tomato

N814.16







Rice local sold loose









N917.93





MoM = 5.85%



NOVEMBER 2023

Beans brown, sold loose





DECEMBER 2022



YoY = 48.54%



N870.67









NOVEMBER 2023


Yam Tuber



DECEMBER 2022



YoY = 92.47%



N818.92

📥 1KG **DECEMBER 2023**



Taraba (N374.54)

MoM = 5.98%

NOVEMBER 2023



-National







YoY = 122.94%





Lowest Price





N971.86

🚹 1KG

MoM = 42.13%

N683.78 **NOVEMBER 2023**

DECEMBER 2022

DECEMBER 2023

Beef, boneless

Highest Price



Lowest Price



Gombe (N2600)



DECEMBER 2022

YoY = 32.38%

N3,146.94

MoM = 3.88%



NOVEMBER 2023

📥 1KG **DECEMBER 2023**

Bread sliced 500g





Rivers (N1188.33)





Borno (N533.7)



MoM = 4.97%

NOVEMBER 2023

N537.89

DECEMBER 2022

YoY = 58.96%

Highest Price

Ekiti (N1839.35)

N855.05



DECEMBER 2023

Palm oil: 1 bottle





Akwa Ibom (N1133.33)



MoM = 4.03%

NOVEMBER 2023

YoY = 39.17%

N1,425.32

🛕 1 Litre **DECEMBER 2023**



-National



Wheat flour: prepacked (golden penny 2kg)





DECEMBER 2022



DECEMBER 2023

Kwara (N1550)

Lowest Price

MoM = 4.88%

NOVEMBER 2023

Gari white, sold loose



Bayelsa (N750.29)

Highest Price

YoY = **70.81**%

DECEMBER 2022



N568.72

📥 1KG

DECEMBER 2023





Benue (N396.13)



NOVEMBER 2023

- NORTH CENTRAL





🛕 1KG

Beans brown, sold loose



N822.57

▲ 1KG

Bread sliced 500g



N859.09

1 Loaf

Palm oil: 1 bottle



1 Litre

Onion bulb



Wheat flour: prepacked (golden penny 2kg)




Rice local sold loose



1KG

Yam Tuber



N728.97



Beef, boneless



N2,890.53



Gari white, sold loose





- NORTH EAST






Rice local sold loose





Yam Tuber



N552.01



Beef, boneless





Gari white, sold loose



Beans brown, sold loose



▲ 1KG

Bread sliced 500g





Palm oil: 1 bottle



1 Litre

Onion bulb





Wheat flour: prepacked (golden penny 2kg)



- NORTH WEST




Tomato



Rice local sold loose



Yam Tuber



N648.27



Beef, boneless



Gari white, sold loose

📥 1KG



Beans brown, sold loose



🛕 1KG

Bread sliced 500g



🛕 1 Loaf

Palm oil: 1 bottle



Onion bulb



1KG

Wheat flour: prepacked (golden penny 2kg)





- SOUTH EAST






Rice local sold loose



N937.49

🚹 1KG

Yam Tuber



N874.18

🚹 1KG

Beef, boneless



N3,675.24

Gari white, sold loose



IAL BUREAU OF STATISTICS

Beans brown, sold loose



Bread sliced 500g



1 Loaf

Palm oil: 1 bottle



1 Litre

Onion bulb



Wheat flour: prepacked (golden penny 2kg)



- SOUTH WEST









Rice local sold loose



Bread sliced 500g



Yam Tuber



Palm oil: 1 bottle



Beef, boneless

🔼 1KG



Onion bulb



Gari white, sold loose



AL BUREAU OF STATISTICS

Wheat flour: prepacked (golden penny 2kg)



- SOUTH SOUTH








Rice local sold loose



Yam Tuber



N999.15



Beef, boneless



N3,326.50



Gari white, sold loose



Beans brown, sold loose



1KG

Bread sliced 500g



Palm oil: 1 bottle



Onion bulb



Wheat flour: prepacked (golden penny 2kg)





APPENDIX

ITEMS	NORTH CENTRAL	NORTH EAST	NORTH WEST	SOUTH EAST	SOUTH SOUTH	SOUTH WEST
Agric eggs medium size	1,222.77	1,268.60	1,244.14	1,307.62	1,243.27	1,258.93
Agric eggs(medium size price of one)	109.86	99.32	106.33	116.81	114.08	115.64
Beans brown, sold loose	822.57	731.67	675.54	1,048.54	1,002.52	1,013.35
Beans:white black eye. sold loose	826.26	705.17	656.45	1,044.87	912.81	898.95
Beef Bone in	2,948.72	2,219.61	2,266.78	2,452.39	3,328.18	2,954.55
Beef, boneless	2,890.53	2,678.74	2,896.40	3,675.24	3,326.50	3,586.77
Bread sliced 500g	859.09	666.49	761.32	922.22	1,106.72	840.58
Bread unsliced 500g	889.84	674.91	664.28	836.78	1,079.61	761.53
Broken Rice (Ofada)	952.56	867.19	817.58	976.56	963.05	1,470.41
Catfish (obokun) fresh	1,903.34	1,520.85	2,317.17	3,135.02	2,766.42	2,651.97
Catfish : dried	3,016.75	3,590.98	2,381.03	5,381.79	3,148.05	3,183.36
Catfish Smoked	2,675.63	3,430.43	2,031.06	3,288.29	2,873.31	3,159.54
Chicken Feet	1,901.09	898.48	1,709.46	2,123.54	2,587.08	2,560.83
Chicken Wings	2,275.95	1,586.39	1,704.02	2,533.15	2,526.04	3,100.00
Dried Fish Sardine	2,970.97	3,562.10	1,930.02	3,911.03	2,826.85	2,295.18
Evaporated tinned milk carnation 170g	445.80	507.03	482.62	516.55	489.58	498.75
Evaporated tinned milk(peak), 170g	503.23	576.33	532.75	593.81	548.50	514.04
Frozen chicken	3,874.58	3,314.52	3,239.31	5,185.71	3,665.97	3,655.56
Gari white, sold loose	458.81	631.56	500.39	590.12	701.64	563.07
Gari yellow, sold loose	471.21	633.06	529.43	681.55	697.00	626.86
Groundnut oil: 1 bottle, specify bottle	1,461.53	1,728.22	1,586.89	2,228.81	2,050.65	1,950.19
Iced Sardine	2,264.39	2,477.06	1,938.60	2,836.20	2,184.76	2,278.98
Irish potato	1,004.90	525.18	628.09	1,158.18	1,456.01	1,354.40
Mackerel : frozen	2,092.93	2,280.47	1,878.67	3,219.16	2,102.39	2,275.80
Maize grain white sold loose	492.07	491.55	519.83	716.40	764.57	529.25
Maize grain yellow sold loose	505.85	489.80	542.02	748.42	706.72	594.08
Mudfish (aro) fresh	1,837.07	1,506.83	2,070.15	2,357.92	2,845.68	2,780.69
Mudfish : dried	2,317.81	3,507.69	2,446.55	4,957.01	2,746.96	3,404.04
Onion bulb	1,039.23	657.84	766.15	1,065.83	1,310.47	1,030.34
Palm oil: 1 bottle, specify bottle	1,391.54	1,381.15	1,427.96	1,423.84	1,272.18	1,660.22
Plantain(ripe)	654.71	451.98	644.73	875.20	1,063.33	913.63
Plantain(unripe)	625.97	450.19	630.13	720.18	1,030.82	1,053.94
Rice agric sold loose	999.51	813.69	860.14	1,007.18	1,075.97	1,098.27
Rice local sold loose	940.91	861.15	858.00	937.49	931.59	987.88
Rice Medium Grained	1,023.07	839.12	940.02	1,035.34	990.34	1,129.18
Rice, imported high quality sold loose	1,353.93	1,107.06	1,112.55	1,351.77	1,184.02	1,267.03
Sweet potato	408.29	383.54	295.80	414.62	960.17	892.87
Tilapia fish (epiya) fresh	2,015.26	806.06	1,732.53	2,611.80	2,730.39	2,615.07
Titus:frozen	2,479.74	2,264.57	2,593.40	3,037.30	2,398.79	2,378.57
Tomato	675.96	488.62	460.65	971.82	1,327.98	1,068.17
Vegetable oil:1 bottle,specify bottle	1,772.22	1,538.34	1,439.98	1,801.05	1,808.59	1,946.85
Wheat flour: prepacked (golden penny 2kg)	1,849.14	1,800.33	2,255.76	2,065.88	1,999.44	1,878.59
Yam tuber	728.97	552.01	648.27	874.18	999.15	1,163.57

15

ItemLabel	Average of Dec-22	Average of Nov-23	Average of Dec-23	МоМ	YoY	Highest	Lowest
Agric eggs medium size	825.08	1,202.18	1,254.90	4.39	52.09	Lagos (1433.06)	Kogi (1069.17)
Agric eggs(medium size price of one)	83.51	110.10	110.04	- 0.05	31.78	Abuja (135.67)	Borno (92.12)
Beans brown, sold loose	586.14	838.85	870.67	3.79	48.54	Akwa_Ibom (1120.92)	Jigawa (586.04)
Beans:white black eye. sold loose	568.34	800.49	829.86	3.67	46.02	lmo (1320.25)	Jigawa (576.51)
Beef Bone in	1,795.01	2,630.02	2,696.88	2.54	50.24	Cross_River (3404.89)	Adamawa (2057.8)
Beef, boneless	2,377.29	3,029.50	3,146.94	3.88	32.38	Osun (3981.04)	Gombe (2600)
Bread sliced 500g	537.89	814.53	855.05	4.97	58.96	Rivers (1188.33)	Borno (533.7)
Bread unsliced 500g	496.35	795.83	815.11	2.42	64.22	Rivers (1146.55)	Borno (511.6)
Broken Rice (Ofada)	560.70	940.16	1,002.10	6.59	78.72	Lagos (1710.02)	Adamawa (737.59)
Catfish (obokun) fresh	1,534.50	2,231.23	2,347.41	5.21	52.98	lmo (3601.87)	Taraba (1332.68)
Catfish :dried	2,311.53	3,276.63	3,357.51	2.47	45.25	Enugu (5609.15)	Jigawa (1821.45)
Catfish Smoked	1,897.87	2,816.48	2,869.40	1.88	51.19	Gombe (3950)	Jigawa (1876.31)
Chicken Feet	1,073.41	1,791.10	1,950.54	8.90	81.71	Abuja (2996)	Taraba (732.37)
Chicken Wings	1,382.31	2,046.50	2,264.87	10.67	63.85	Ondo (3350)	Plateau (1100)
Dried Fish Sardine	1,910.16	2,750.91	2,863.97	4.11	49.93	Nassarawa (4638.1)	Oyo (1769.87)
Evaporated tinned milk carnation 170g	281.35	469.73	487.94	3.88	73.43	Ekiti (650)	Kogi (400)
Evaporated tinned milk(peak), 170g	340.01	526.83	542.00	2.88	59.41	Abia (628.86)	Kwara (462.5)
Frozen chicken	2,694.60	3,645.89	3,771.41	3.44	39.96	Enugu (5838.63)	Borno (2956.03)
Gari white, sold loose	332.95	548.95	568.72	3.60	70.81	Bayelsa (750.29)	Benue (396.13)
Gari yellow,sold loose	368.24	581.09	598.75	3.04	62.60	Delta (729.72)	Nassarawa (396.41)
Groundnut oil: 1 bottle, specify bottle	1,225.46	1,738.96	1,806.95	3.91		Ebonyi (2536)	Kogi (1211.11)
Iced Sardine	1,590.40	2,222.99	2,303.96	3.64	44.87	lmo (3463.39)	Zamfara (1499)
Irish potato	541.57	872.63	1,006.36	15.32		Cross_River (1845)	Yobe (433.69)
Mackerel : frozen	1,597.67	2,205.04	2,266.19	2.77	41.84	Ebonyi (3492.56)	Rivers (1703.33)
Maize grain white sold loose	323.64	557.33	577.77	3.67	78.52	Rivers (812.97)	Osun (438.2)
Maize grain yellow sold loose	329.05	559.18	589.75	5.47	79.23	Enugu (769.68)	Bauchi (450.32)
Mudfish (aro) fresh	1,400.74	2,131.01	2,214.58	3.92	58.10	Rivers (3250)	Yobe (1054.07)
Mudfish : dried	2,239.16	2,982.69	3,137.50	5.19	40.12	Abia (5380.63)	Plateau (1700)
Onion bulb	435.93	683.78	971.86	42.13	122.94	Rivers (1433.13)	Adamawa (465.41)
Palm oil: 1 bottle,specify bottle	1,024.13	1,370.16	1,425.32	4.03	39.17	Ekiti (1839.35)	Akwa_Ibom (1133.33)
Plantain(ripe)	376.24	693.65	757.99	9.28	101.47	Delta (1156.91)	Borno (341.94)
Plantain(unripe)	347.68	694.69	746.04	7.39	114.58	Oyo (1214.21)	Borno (388.35)
Rice agric sold loose	586.72	916.69	972.46	6.08	65.75	Abuja (1500)	Adamawa (701.38)
Rice local sold loose	506.17	867.18	917.93	5.85	81.35	Abuja (1250)	Zamfara (696.55)
Rice Medium Grained	569.46	936.25	991.08	5.86	74.04	Oyo (1282.63)	Borno (766.67)
Rice, imported high quality sold loose	724.41	1,137.40	1,226.29	7.82	69.28	Niger (1650)	Yobe (936.86)
Sweet potato	269.23	490.80	551.92	12.45	105.00	Akwa_Ibom (1057.14)	Kaduna (258.56)
Tilapia fish (epiya) fresh	1,255.88	1,979.77	2,059.53	4.03	63.99	Lagos (3495.83)	Gombe (776.19)
Titus:frozen	1,725.08	2,418.17	2,512.16	3.89	45.63	Abia (3355.9)	Nassarawa (2045)
Tomato	458.42	758.65	814.16	7.32	77.60	Delta (1461.87)	Borno (390.5)
Vegetable oil:1 bottle,specify bottle	1,161.76	1,610.18	1,709.55	6.17	47.15	Abuja (2532)	Benue (1260.51)
Wheat flour: prepacked (golden penny 2kg)	1,203.88	1,884.62	1,976.59	4.88	64.19	Zamfara (2375)	Kwara (1550)
Yam tuber	425.48	772.72	818.92	5.98		Oyo (1463.34)	Taraba (374-54)
	1 423.40	1/2./2	1 010.92	J.30	J 4 /	1~1~(+4~2·24/	

CONTACT



National Bureau of Statistics

Head Office

No 1, Wole Olanipekun Street, Formerly, Plot 762 Independence Avenue Off Constitution Avenue, CBD, Abuja, F. C. T.

Mr. Ichedi S.J

Information Desk

Head, Communication & Public Relations Department (C&PRD) Phone: +2348037051701 sjichedi@nigerianstat.gov.ng

Moses Mathew

Statistical Information Officer

Phone: +2347069071157 matmoses@nigerianstat.gov.ng

Dr A.A. Ayo

Head Prices Division

Phone: +2348036082904 anthonyayo@nigerianstat.gov.ng



@nbs_nigeria



NBSNigeria



nbs_nigeria

