

**Report Date: June 2023** 

Data Source: National Bureau of Statistics (NBS)

NB: Revised Q1, Q2, Q3 2021 & Q1 2022 figures

## CONTENT

Executive Summary	3
Quantity of Passengers (Number)	4
Volume of Goods/Cargos (Tons)	5
Revenue Generated from Passengers (N)	6
Revenue Generated from Goods/Cargos (N)	7
Other Income Receipts (N)	8
Methodology	9
Appendix	1C
Contact	11


### **EXECUTIVE SUMMARY**

The rail transportation data for Q1 2023 showed that a total of 441,725 passengers travelled via the rail system in Q1 2023, lower than the 953,099 reported in the corresponding quarter of 2022, representing a growth rate of -53.65%. In addition, 59,966 tons of goods were transported in Q1 2023, compared to 39,379 tons reported in Q1 2022.

In terms of revenue generation, N768.44 million was received from passengers over the period, lower by 63.02% relative to N2.08 billion in the same quarter of the previous year. Similarly, N181.27 million was collected in Q1 2023 as revenue from goods/cargos, up by 99.28% from N90.96 million received in Q1 2022. In addition, other receipts amounted to N34.17 million, indicating a decline of 41.02% in Q1 2023, from the N57.92 million collected in Q1 2022.

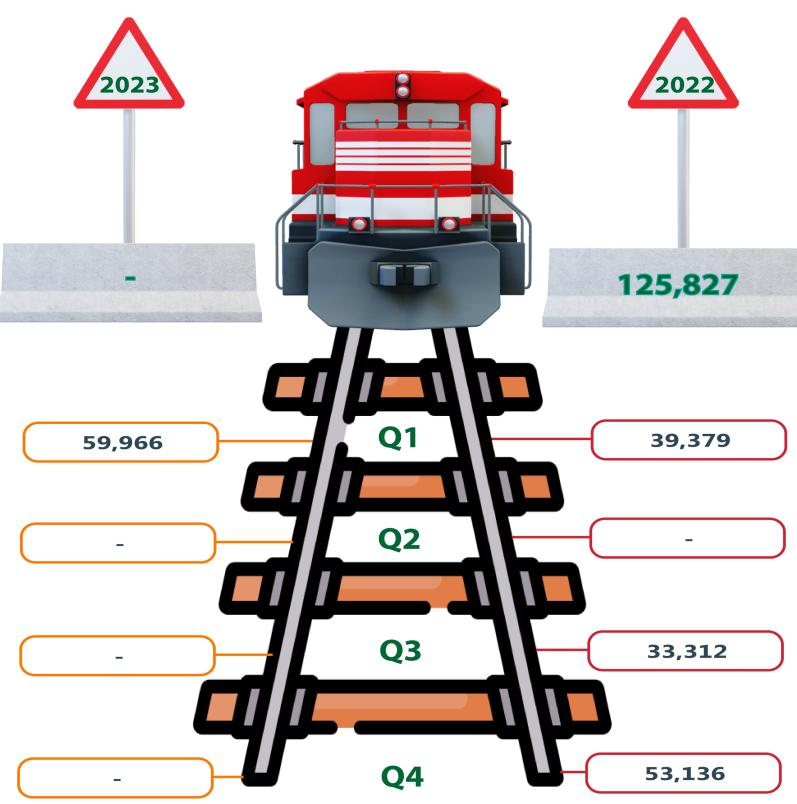
Quantity of Passengers (Number)






Volume of Goods/Cargos (Tons)





Revenue Generated from Passengers (=N=)






Revenue Generated from Goods/Cargos (=N=)





Other Income Receipts (=N=)





### **METHODOLOGY**

Data is provided by the Nigerian Railway Corporation (NRC ) and verified and validated by the National Bureau of Statistics (NBS) .

### **APPENDIX**

	2022					2023
Item Description	Q1	Q2	Q3	Q4	Annual	Q1
Quantity of Passengers (Number)	953,099	422,393	500,348	1,337,108	3,212,948	441,725
Volume of Goods/Cargos (Tons)	39,379	-	33,312	53,136	125,827	59,966
Davis and Canada de franco Davis a						
Revenue Generated from Passengers (=N=)	2,077,836,686.00	598,736,300.00	715,091,714	1,154,677,356	4,546,342,056	768,438,658
Revenue Generated from Goods/ Cargos (=N=)	90,961,555.00	86,007,680.00	101,844,743	157,233,800	436,047,778	181,270,800
Other Income Receipts (=N=)	57,922,411.00	49,728,630.00	117,981,711	382,167,910	607,800,662	34,165,347





#### **National Bureau of Statistics**

Head Office

Plot 762 Independence Avenue, Central Business District, Garki Abuja.

### Sunday J. Ichedi

Information Desk

Head, Communication & Public Relations Department (C&PRD) Phone: +2348037051701 sjichedi@nigerianstat.gov.ng

#### Moses Mathew

Statistical Information Officer

Phone: +2347069071157 matmoses@nigerianstat.gov.ng

### Nuhu Joseph Waney II

Chief of Protocol

Phone: +2348037020063 jwnuhu@nigerianstat.gov.ng



@nbsnigeria



NBSNigeria



nbs\_nigeria

