

# Nigeria Capital Importation

(Q4 2022)

**Report Date: March 2023** 

Data Source: National Bureau of Statistics (NBS)

# CONTENT

Executive Summary —	3
Capital Importation by Type of Investment	4
Capital Importation by Country of Origin	5
Capital Importation by Destination of Investment	6
Capital Importation by Sector	7
Capital Importation by Banks —	8
Appendix	9
Contact	13

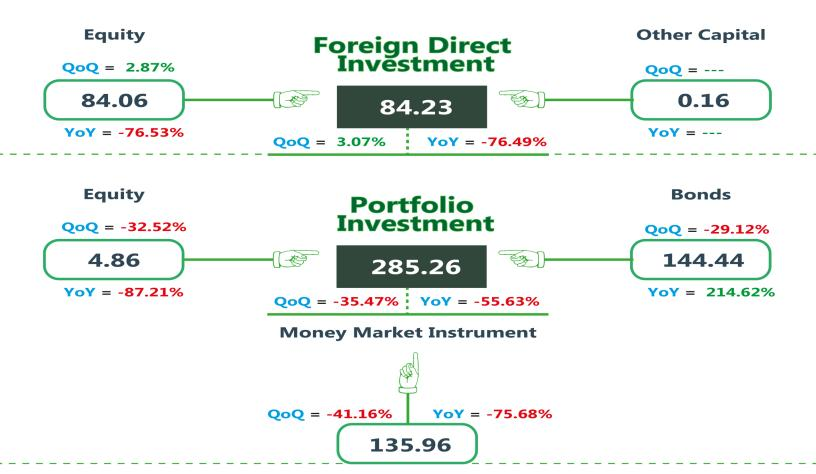
# **EXECUTIVE SUMMARY**

In Q4 2022, total capital importation into Nigeria stood at US\$1,060.73 million, lower than US\$2,187.63 million recorded in Q4 2021, indicating a decrease of 51.51%. When compared to the preceding guarter, capital importation also fell by 8.53% from US\$1,159.67 million in Q3 2022. The largest capital importation during the period was received from Other Investment, which accounted for 65.17% (US\$691.23 million) of total capital imported in Q4 2022. This was followed by Portfolio Investment with 26.89% (US\$285.26 million) and Foreign Direct Investment (FDI) with 7.94% (US\$84.23 million). Disaggregated by Sectors, capital importation into the production sector recorded the highest inflow of US\$392.54 million, representing 37.01% of total capital imported in Q4 2022. This was followed by capital imported into the banking sector, valued at US\$255.45 million (24.08%), and Telecoms with US\$168.27 million (15.86%). Capital Importation by Country of Origin reveals that capital from the United Kingdom ranked top in Q4 2022 with US\$455.24 million, accounting for 42.92%. This was followed by the Republic of South Africa and the United Arab Emirates valued at US\$119.31 million (11.25%) and US\$116.82 million (11.01%) respectively. By Destination of Investment, Lagos state remained the top destination in Q4 2022 with US\$600.54 million, accounting for 56.62% of total capital investment in Nigeria. This was followed by Abuja (FCT), valued at US\$424.50 million (40.02%). Categorization of Capital Importation by Banks shows that Citibank Nigeria Limited ranked top in Q4 2022 with US\$308.72 million (29.10%). This was followed by Standard Chartered Bank Nigeria Limited with US\$232.45 million (21.91%) and Rand Merchant Bank with US\$102.00 (9.62%). However, on annual basis, capital importation was US\$5,328.88 million in 2022, a decrease of 20.47% from US\$6,700.51 million in 2021.



YoY = -80.95%

**Other Claims** 





YoY = -14.76%

**Currency Deposits** 

**Total** 1,060.73 QoQ = -8.53% YoY = -51.51%

4

**NIGERIAN CAPITAL IMPORTATION – Q4 2022** By Country of Origin (US\$ million)



# **Top Five Country of Origin**



**United Kingdom** 





# **United Arab Emirates**





**United States** 

NATIONAL BUREAU OF STATISTICS

**NIGERIAN CAPITAL IMPORTATION – Q4 2022** By Destination of Investment (US\$ million)







FCT



31.47

# **Akwa Ibom**



# 0.20

Ondo



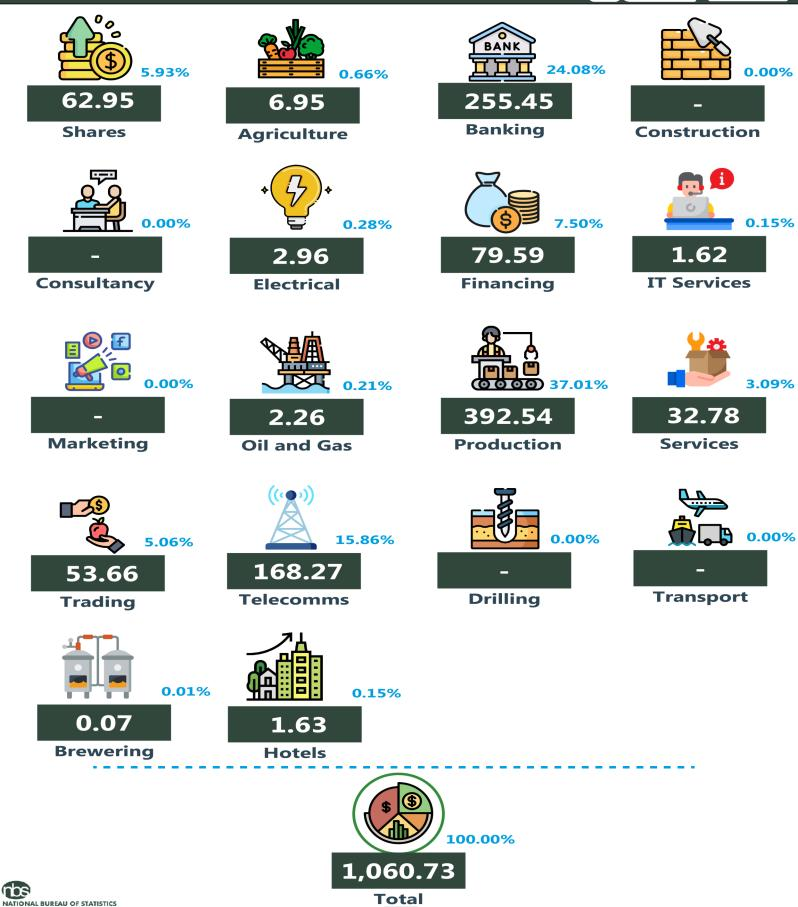
600.54

Lagos

4.00

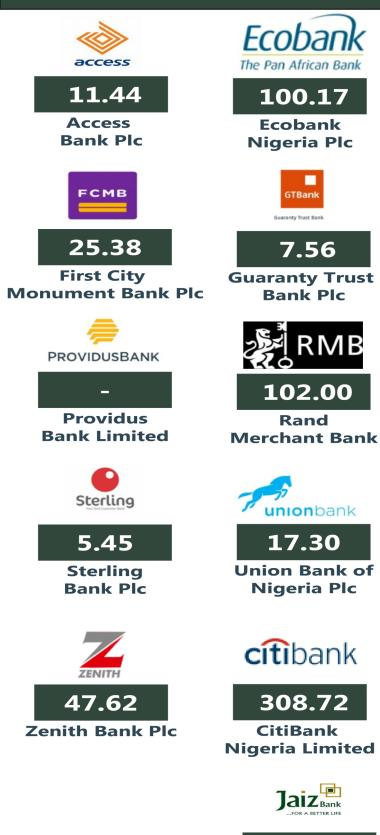


# NIGERIAN CAPITAL IMPORTATION – Q4 2022 By Selected Sector (US\$ million)



**NIGERIAN CAPITAL IMPORTATION** 1 2022 By Selected Banks (US\$ million)







N – Q4 2022	
<b>Fidelity</b>	FirstBank
<b>31.47</b> Fidelity Bank Plc	69.36 First Bank of Nigeria Plc
Keystone READER RESIDENCE ARMELERATED	
- Keystone Bank Limited	4.00 Nova Merchant Bank Limited
Stanbic IBTC Bank	Standard Standard Chartered
86.08 Stanbic IBTC Bank Plc	232.45 Standard Chartered Bank Nigeria Ltd
UBA United Bank for Africa 8.46	WEMA BANK 1.61
United Bank for Africa Plc	Wema Bank Plc
FSCAR HERCHANT BANK LTD	Logic bank
- FSDH Merchant Bank Plc	– Unity Bank Plc
TITAN TRUST BANK	
<b>1.63</b> Titan Trust	

NATIONAL BUREAU OF STATISTICS

# Appendix

		mportation by Type of Investment (\$ million) QUARTERLY 2022 2022				
		Q1	Q2	Q3	Q4	2022
Foreign Direct Investment		154.97	147.16	81.72	84.23	468.08
	Equity	154.97	142.16	81.72	84.06	462.91
	Other Capital	-	5.00	-	0.16	5.16
Portfolio In	vestment	957.58	757.32	442.08	285.26	2,442.24
	Equity	31.78	12.72	7.21	4.86	56.57
	Bonds	310.06	322.04	203.80	144.44	980.34
	Money market instru- ments	615.74	422.56	231.08	135.96	1,405.34
Other Inve:	stment	460.59	630.87	635.87	691.23	2,418.56
	Trade credits		-	3.01	-	3.01
	Loans	430.59	595.87	619.16	665.61	2,311.23
	Currency deposits		-	3.70	5.62	9.32
	Other claims	30.00	35.00	10.00	20.00	95.00
TOTAL		1,573.14	1,535.35	1,159.67	1,060.73	5,328.88

			2022	
	Q1	Q2	Q3	Q4
Shares	149.48	152.41	104.58	62.95
Agriculture	1.76	57.41	29.68	6.95
Banking	818.84	646.36	368.95	255.45
Brewering	-	-	0.48	0.07
Construction	0.40	4.71	2.71	
Consultancy	0.03	0.07	0.02	
Drilling	-	1.76	-	
Electrical	4.08	11.81	4.10	2.96
Financing	199.37	197.31	314.90	79.59
Fishing	-	-	9.00	
Hotels	-	-	-	1.63
T Services	0.27	0.72	3.20	1.62
Marketing	2.41	2.00	-	
Oil And Gas	0.61	1.93	1.57	2.26
Production	223.67	233.99	98.22	392.54
Servicing	48.45	13.49	55.83	32.78
Tanning		-	-	
Telecomms	57.79	153.50	77.26	168.27
Trading	65.96	56.56	89.17	53.66
Transport		1.32	-	-
Weaving		-		
TOTAL	1,573.14	1,535.35	1,159.67	1,060.73

LOCATION OF IN-	Q12022	Q22022	Q32022	Q42022	Total 2022
ABIA	-	-	-	-	-
ABUJA (FCT)	446.81	453-95	303.81	424.50	1,629.07
ADAMAWA	-	-	-	-	-
AKWA IBOM	-	-	11.04	31.47	42.52
ANAMBRA	4.15	24.71	4.11	4.00	36.97
BAUCHI	-	-	-	-	-
BAYELSA	-	-	-	-	-
BENUE	-	-	-	-	-
BORNO	-	-	-	-	-
CROSS RIVER	-	-	-	-	-
DELTA	-	-	-	-	-
EBONYI	-	-	-	-	-
EDO	-	-	-	-	-
EKITI	-	0.50	-	0.01	0.51
ENUGU	-	-	0.00	0.00	0.00
GOMBE	-	-	-	-	-
ІМО	-	-	-	-	-
JIGAWA	-	-	-	-	-
KADUNA	-	-	-	-	-
KANO	-	-	-	-	-
KATSINA	0.70	-	-	-	0.70
КЕВВІ	-	-	-	-	-
коді	-	2.00	-	-	2.00
KWARA	-	-	-	-	-
LAGOS	1,119.44	1,054.18	839.71	600.54	3,613.87
NASARAWA	-	-	-	-	-
NIGER	-	-	-	-	-
OGUN	-	-	-	-	-
ONDO	-	-	-	0.20	0.20
OSUN	-	-	-	-	-
ΟΥΟ	2.00	-	1.00	-	3.00
PLATEAU	0.04	-	-	-	0.04
RIVERS	-	-	-	-	-
ѕокото	-	-	-	-	-
TARABA	-	-	-	-	-
YOBE	-	-	-	-	-
ZAMFARA	-	-	-	-	-
TOTAL	1,573.14	1,535.35	1,159.67	1,060.73	5,328.88

Name of Bank	Q1 2022	Q22022	Q3 2022	Q4 2022	Total 2022
Access Bank Plc	-	101.14	60.84	11.44	173.42
Citibank Nigeria Limited	439.03	450.94	274.19	308.72	1,472.89
CORONATION MERCHANT BANK	-	-	-	-	-
Diamond Bank Plc	-	-	-	-	-
Ecobank Nigeria Plc	69.80	82.94	46.66	100.17	299.58
FBN Merchant Bank Limited	-	-	-	-	-
FSDH Merchant Bank Limited	30.20	-	1.06	-	31.26
Fidelity Bank Plc	36.17	6.21	48.71	31.47	122.56
First Bank Of Nigeria Plc	1.55	88.93	27.55	69.36	187.39
First City Monument Bank Plc	56.47	15.75	36.24	25.38	133.83
Globus Bank	-	-	-	-	-
Guaranty Trust Bank Plc	6.78	1.60	3.48	7.56	19.43
Heritage Banking Company Limited	-	-	-	-	-
JAIZ BANK PLC	-	-	0.00	0.01	0.01
Keystone Bank Limited	0.16	1.93	0.44	-	2.53
NOVA MERCHANT BANK LTD	4.15	24.71	4.11	4.00	36.97
PROVIDUSBANK PLC	-	0.30	-	-	0.30
Rand Merchant Bank	5.40	65.00	-	102.00	172.40
Skye Bank Plc	-	-	-	-	-
Stanbic IBTC Bank Plc	251.52	163.92	301.84	86.08	803.36
Standard Chartered Bank Nigeria Limited	543.20	323.24	233.34	232.45	1,332.22
Sterling Bank Plc	10.31	0.99	1.47	5.45	18.22
Suntrust Bank Nigeria Ltd	-	-	-	-	-
Union Bank of Nigeria Plc	22.87	66.09	6.41	17.30	112.67
United Bank For Africa Plc	0.72	9.70	0.55	8.46	19.42
Unity Bank Plc	-	3.56	-	-	3.56
Wema Bank Plc	1.93		0.26	1.61	3.82
Zenith Bank Plc	92.88	128.38	101.87	47.62	370.75
Titan Trust Bank Limited			10.64	1.63	12.27
TOTAL	1,573.14	1,535.35	1,159.67	1,060.73	5,328.88

# ACKNOWLEDGEMENTS/CONTACTS

We acknowledge the contributions of our strategic partner the Central Bank of Nigeria (CBN)



#### National Bureau of Statistics Head Office

Plot 762 Independence Avenue, Central Business District, Garki Abuja.

#### Mr. Wakili I.N.D. Information Desk

Head, Communication & Public Relations Department (C&PRD) Phone: +2348059170806 idwakili@nigerianstat.gov.ng Moses Mathew Statistical Information Officer

Phone: +2347069071157 matmoses@nigerianstat.gov.ng Nuhu Joseph Waney II Chief of Protocol

Phone: +2348037020063 jwnuhu@nigerianstat.gov.ng



## @nbsnigeria



## NBSNigeria



### nbsnigeria

