

Rail Transportation Data

(2021)

Report Date: June 2022

Data Source: National Bureau of Statistics (NBS)

CONTENT

Executive Summary	3	
Quantity of Passengers (Number)	4	
Volume of Goods/Cargos (Tons)	5	
Revenue Generated from Passengers (N)	6	
Revenue Generated from Goods/Cargos (N)	7	
Other Income Receipts (N)	8	
Methodology	9	
Appendix	10	
Contact	-11	


EXECUTIVE SUMMARY

The rail transportation data for 2021 showed that a total of 2,714,458 passengers travelled via train compared to 1,020,368 passengers recorded in 2020, representing a 166.03% rise. Similarly, a total of 168,301 tons of goods were transported in 2021 as against 87,440 recorded in 2020, showing a growth rate of 92.48%.

Total revenue generated from passengers in 2021 was N5.70 billion, higher by 226.44% than the N1.75 billion recorded in 2020. In addition, revenue generated from goods in 2021 amounted to N317.57 million, higher by 12.87% compared to N281.35 million in 2020. Other income receipts in 2021 stood at N66.80 million, higher than the N5.19 million recorded in the preceding year.

Quantity of Passengers (Number)









Volume of Goods/Cargos (Tons)








Revenue Generated from Passengers (=N=)



RAIL TRANSPORTATION DATA Revenue Generated from Goods/Cargos (=N=)






NATIONAL BUREAU OF STATISTICS

Other Income Receipts (=N=)







METHODOLOGY

Data is provided by the Nigerian Railway Corporation (NRC) and verified and validated by the National Bureau of Statistics (NBS)

APPENDIX

		2020				
S/NO	Item Description	Q1	Q2	Q3	Q4	Annual
1	Quantity of Passengers (Number)	647,055	108,238	130,258	134,817	1,020,368
2	Volume of Goods/Cargos (Tons)	18,484	8,691	24,528	35,736	87,440
						1,745,366,37
3	Revenue Generated from Passengers (=N=)	640,522,844	320,337,678	385,506,560	398,999,290	2
4	Revenue Generated from Goods/Cargos (=N=)	52,705,000	66,293,398	79,780,000	82,572,300	281,350,698
5	Other Income Receipts (=N=)	5,188,050	0	0	0	5,188,050

		2021						
S/NO	Item Description	Q1	Q2	Q3	Q4	Annual		
1	Quantity of Passengers (Number)	424,460	565,385.00	696,841.00	1,027,772	2,714,458		
2	Volume of Goods/Cargos (Tons)	10,511	42,782.00	61,062.00	53,946	168,301		
3	Revenue Generated from Passengers (=N=)	892,467,526	1,083,851,021.00	1,811,482,421.00	1,909,711,127	5,697,512,095		
	Revenue Generated from Goods/ Cargos (=N=)	26,195,160	71,555,762.00	123,687,970.00	96,129,767	317,568,659		
5	Other Income Receipts (=N=)	8,062,183	32,940,208	14,614,200.00	11,187,000	66,803,591		



National Bureau of Statistics Head Office

Plot 762 Independence Avenue, Central Business District, Garki Abuja.

Sunday J. Ichedi Information Desk

Head, Communication & Public Relations Department (C&PRD) Phone: +2348037051701 sjichedi@nigerianstat.gov.ng Moses Mathew Statistical Information Officer

Phone: +2347069071157 matmoses@nigerianstat.gov.ng Nuhu Joseph Waney II Chief of Protocol

Phone: +2348037020063 jwnuhu@nigerianstat.gov.ng



@nbsnigeria



NBSNigeria



nbs_nigeria

