

Selected FoodPrice Watch

(MAY 2022)

Report Date: June 2022

Data Source: National Bureau of Statistics (NBS)

CONTENT

Executive Summary	3
Selected Food Prices Watch	
National	5
All ZONE	
North Central	8
North East	9
North West	10
South East	11
South West	12
South-South	13
Methodology	14
Appendix	15
Contact	17

EXECUTIVE SUMMARY

Selected Food Price Watch for the month of May 2022 shows that the average price of 1kg of beans (white, black eye, sold loose) rose on a year-on-year basis by 37.22% from N382.37 in May 2021 to N524.70 in May 2022. Also, on a month-on-month basis, this increased by 1.09% from N519.05 in April 2022. The average price of 1kg of a Yam tuber increased on a year-on-year basis by 37.87% from N269.98 in May 2021 to N372.23 in May 2022. On a month-on-month basis, the average price of this item increased by 3.05% in May 2022.

Similarly, the average price of 2kg of Wheat flour: prepacked (golden penny) on a year-on-year basis, rose by 34.92% from the value recorded in May 2021 (N785.87) to N1,060.26 in May 2022. On a month-on-month basis, it increased from N1,047.74 in April 2022 to N1,060.26 in May 2022 indicating a 1.20% growth. In the same vein, the average price of Palm oil: (1 bottle, specify bottle) increased by 42.81% from N593.36 in May 2021 to N847.39 in May 2022. It also grew by 0.55 % on a month-on-month basis.

The average price of 1kg of beef (boneless) rose by 34.11% on a year-on-year basis from N 1,513.43 in May 2021 to N 2,029.59 in May 2022. In addition, the average price of Groundnut oil: 1 bottle, specify bottle stood at N 1,040.88 in May 2022, showing an increase of 47.99% from N703.36 in May 2021. On a month-on-month basis, it rose by 3.29% from N 1,007.68 in April 2022.

At the state level, Ebonyi recorded the highest average price of beans (white, Black eye, sold loose) with N899.79, while the lowest was reported in Borno with N262.79. The highest average price of 1kg of a Yam tuber was recorded in Akwa-Ibom with N804.45, while the lowest was recorded in Bauchi with N134.17. In addition, Abia State recorded the highest price of Wheat flour: prepacked (golden penny 2kg) with N1,393, while Yobe recorded the lowest with N755.03.

Analysis by zone showed that the South-East recorded the highest average price of Beans "brown sold loose" with N834.93, followed by the South-West with N 579.06, while the North -East recorded the least with N295.20. Similarly, the South-West recorded the highest average price of Yam tuber with N535.27, followed by the South-South with N450.12, while the lowest was recorded in the North-East with N141.10. The average price of Wheat flour: prepacked (golden penny 2kg) was higher in the South-East and the South-West with N1,332.34 and N1,116.38 respectively, while the lowest was recorded in the North-East with N810.23.

-National

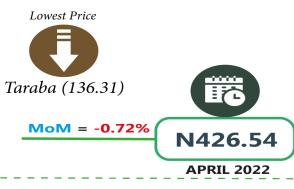
MAY 2021







Tomato

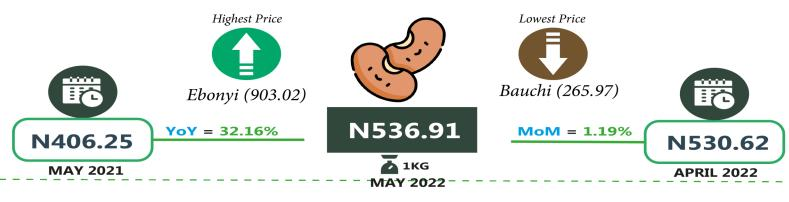


Rice local sold loose

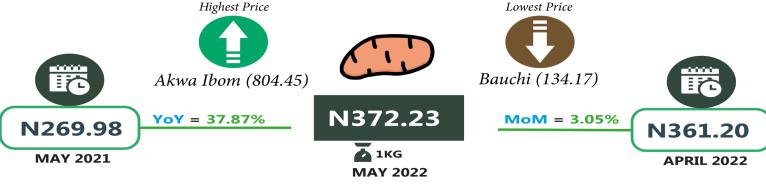




Beans brown, sold loose



Yam Tuber

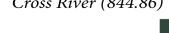


-National









YoY = 26.01%



N387.53









N307.53

MAY 2021

Ebonyi (2596.23)

Highest Price





N2029.59







Bread sliced 500g





YoY = 35.21%



N456.79



Lowest Price Borno (265.30)





Palm oil: 1 bottle





YoY = 42.81%N593.36

MAY 2021



N847.39





MoM = 0.55%

N842.75

APRIL 2022



-National



Wheat flour: prepacked (golden penny 2kg)



AbIa (1393.00)

Highest Price

YoY = 34.92% N785.87

MAY 2021





MoM = 1.20%

N1047.74

APRIL 2022

MAY 2022

Gari white, sold loose



Highest Price Ebonyi (461.67)

YoY = 8.27%

MAY 2021



▲ 1KG **MAY 2022**



Kwara (245.81)

MoM = 2.55%

N318.74

APRIL 2022

- NORTH CENTRAL








🛕 1KG Rice local sold loose



N443.79



Yam Tuber



N205.13



Beef, boneless



N1,681.41



Gari white, sold loose



Beans brown, sold loose



1KG

Bread sliced 500g



N362.17



Palm oil: 1 bottle



1 Litre

Onion bulb



₫ 1KG

Wheat flour: prepacked (golden penny 2kg)





- NORTH EAST






Rice local sold loose





Yam Tuber



N141.10



Beef, boneless



Gari white, sold loose



Beans brown, sold loose





Palm oil: 1 bottle



Onion bulb



Wheat flour: prepacked (golden penny 2kg)





- NORTH WEST









Yam Tuber



Beef, boneless



Gari white, sold loose



Beans brown, sold loose



Bread sliced 500g



Palm oil: 1 bottle



Onion bulb



Wheat flour: prepacked (golden penny 2kg)





- SOUTH EAST





Rice local sold loose



Yam Tuber



N443.86



Beef, boneless



Gari white, sold loose



Beans brown, sold loose



Bread sliced 500g



Palm oil: 1 bottle



Onion bulb



Wheat flour: prepacked (golden penny 2kg)





- SOUTH WEST






Rice local sold loose





Yam Tuber



N535.27



Beef, boneless



Gari white, sold loose



Beans brown, sold loose



📥 1KG

Bread sliced 500g



Palm oil: 1 bottle



Onion bulb



Wheat flour: prepacked (golden penny 2kg)





- SOUTH SOUTH





Rice local sold loose



Yam Tuber



Beef, boneless

🛕 1KG



Gari white, sold loose



Beans brown, sold loose



Bread sliced 500g



Palm oil: 1 bottle



Onion bulb



Wheat flour: prepacked (golden penny 2kg)





METHODOLOGY

Fieldwork is done solely by over 700 NBS Staff in all States of the federation supported by supervisors who are monitored by internal and external observers.

Prices are collected across all the 774 local governments across all States and the FCT from over 10,000 respondents and locations and reflect actual prices households state they actually bought those items.

The average of all these prices is then reported for each state and the average for the country is the average for the state.

NBS audit team subsequently conducts randomly selected verification of prices recorded.

APPENDIX

Items	NORTH CEN- TRAL	NORTH EAST	NORTH WEST	SOUTH EAST	SOUTH SOUTH	SOUTH WEST
Beans brown, sold loose	415.19	295.20	477.17	834.93	564.99	579.06
Beef, boneless	1,681.41	1,332.04	2,034.56	2,547.29	2,055.30	2,043.87
Bread sliced 500g	362.17	267.36	454.48	609.68	475.69	485.07
Gari white,sold loose	307.70	324.02	461.50	421.43	282.86	311.22
Onion bulb	222.64	178.96	327.19	559.56	585.71	420.74
Palm oil: 1 bottle,specify bottle	616.22	542.03	965.68	1,081.51	832.89	965.05
Rice local sold loose	443.79	416.46	497.03	459.55	444.83	509.47
Tomato	240.36	170.18	372.80	669.53	591.64	474.91
Wheat flour: prepacked						
(golden penny 2kg)	900.72	810.23	1,092.41	1,332.34	1,015.03	1,116.38
Yam tuber	205.13	141.10	416.10	443.86	450.12	535.27

	Average						
	-	_	Average of				
Items		-				Lowest	Highest
Agric eggs medium size	541.53	678.91	689.61	1.58	27.34	Borno (440.65)	Delta (896.84)
Agric eggs(medium size price of one)	49.99	64.00	65.65	2.58	31.32	Taraba (49.31)	Delta (79.44)
Beans brown, sold loose	406.25	530.62	536.91	1.19	32.16	Bauchi (265.97)	Ebonyi (903.02)
Beans:white black eye. sold							
loose	382.37	519.05	524.70	1.09	37.22	Borno (262.79)	Ebonyi (899.79)
Beef Bone in	1,173.05	1,508.08	1,522.75	0.97	29.81	Taraba (1107.84)	Abuja (1966.67)
Beef,boneless	1,513.43	2,026.85	2,029.59	0.14	34.11	Bauchi (1375.56)	Ebonyi (2596.23)
Bread sliced 500g	337.83	450.51	456.79	1.39	35.21	Borno (265.3)	Abia (655.86)
Bread unsliced 500g	310.81	412.25	421.64	2.28	35.66	Yobe (255.37)	Abuja (700)
Broken Rice (Ofada)	470.16	513.50	515.04	0.30	9.55	Nassarawa (318.66)	Lagos (806.33)
Catfish (obokun) fresh	1,116.02	1,379.18	1,389.70	0.76	24.52	Yobe (768.12)	lmo (2500)
Catfish :dried	1,755.26	2,117.29	2,221.63	4.93	26.57	Adamawa (1383.2)	Jigawa (5300.82)
Catfish Smoked	1,550.99	1,751.46	1,764.56	0.75	13.77	Benue (1362.48)	Abia (2550.88)
Chicken Feet	801.03	932.42	936.86	0.48	16.96	Taraba (322.28)	Rivers (1579.17)
Chicken Wings	1,026.76	1,250.07	1,270.95	1.67	23.78	Adamawa (522.44)	Edo (2288.89)
Dried Fish Sardine	1,515.16	1,730.64	1,752.79	1.28	15.68	Ondo (1280.22)	Abia (2768.46)
Evaporated tinned milk carnation 170g	176.89	216.77	221.20	2.04	25.05	Anambra (126.61)	Ebonyi (300.24)
Evaporated tinned milk(peak),						- ' ' ' '	(0.10)
170g	201.65					Gombe (186.7)	Enugu (346)
Frozen chicken	1,944.80					Taraba (1443.45)	Enugu (3787.5)
Gari white, sold loose	301.88					Kwara (245.81)	Ebonyi (461.67)
Gari yellow,sold loose	318.70	335.19	344.69	2.84	8.16	Cross_River (245.91)	Imo (499.4)
Groundnut oil: 1 bottle, speci-	702.26	1 007 60	1 040 00	2.20	47.00	Van: (542.76)	Anamah wa (1722 22)
fy bottle	703.36	· · · · · · · · · · · · · · · · · · ·				Kogi (543.76)	Anambra (1733.33)
Iced Sardine	1,076.34	-	-			Bauchi (908.29)	Edo (2340.91)
Irish potato	330.27					Yobe (180.02)	Ebonyi (1009.19)
Mackerel : frozen	1,083.71 248.86					Bauchi (959.98)	Abia (2298.32)
Maize grain white sold loose						Bauchi (181.21)	Bayelsa (493.23)
Maize grain yellow sold loose	256.28					Adamawa (172.78)	Abia (490.92)
Mudfish (aro) fresh	1,063.85		1,310.34			Adamawa (741.59)	Abuja (2200.34)
Mudfish : dried	1,769.93					Adamawa (1337.76)	Abia (3499.29)
Onion bulb	307.53	380.94	387.53	1.73	26.01	Bauchi (145.97)	Cross_River (844.86)
Palm oil: 1 bottle, specify bottle	593.36	842.75	847.39	0.55	42 81	Kwara (496.41)	lmo (1176.77)
Plantain(ripe)	265.66					Gombe (166.11)	Anambra (503.32)
Plantain(unripe)	256.13					Adamawa (175.58)	Benue (2008.85)
Rice agric sold loose	445.23					Yobe (371.16)	Akwa_Ibom (760)
Rice local sold loose	397.80					Yobe (355.5)	Ondo (575.76)
Rice Medium Grained	441.49					Yobe (343.96)	Rivers (693.36)
Rice,imported high quality				0			
sold loose	544.09	612.25	619.64	1.21	13.89	Borno (430.22)	Ebonyi (800.67)
Sweet potato	172.63	227.74	234.69	3.05		Bauchi (132.88)	Akwa_Ibom (374.17)
Tilapia fish (epiya) fresh	927.54					Bauchi (473.15)	Abuja (2337.49)
Titus:frozen	1,115.80					Adamawa (867.4)	Rivers (2462.83)
Tomato	303.51	426.54	423.48	-0.72	39.53	Taraba (136.31)	Edo (773.91)
Vegetable oil:1 bottle,specify bottle	686.67	981.16	996.25	1.54	45.08	Gombe (576.52)	Abia (1347.37)
Wheat flour: prepacked (golden penny 2kg)	785.87					Yobe (755.03)	Abia (1393)
Yam tuber	269.98					Bauchi (134.17)	Akwa_Ibom (804.45)
rain tubei	203.30	301.20	312.23	3.03	37.07	Dauciii (134.17)	/\textsup \textsup \textsup

CONTACT



National Bureau of Statistics

Head Office

Plot 762 Independence Avenue, Central Business District, Garki Abuja.

Sunday J. Ichedi

Information Desk

Head, Communication & Public Relations Department (C&PRD) Phone: +2348037051701 sjichedi@nigerianstat.gov.ng

Moses Mathew

Statistical Information Officer

Phone: +2347069071157 matmoses@nigerianstat.gov.ng

Nuhu Joseph Waney II

Chief of Protocol

Phone: +2348037020063 jwnuhu@nigerianstat.gov.ng



@nbs_nigeria



NBSNigeria



nbs_nigeria

