

Nigerian **Domestic** and **Foreign Debt**

(Q3 2020)

Report Date: January 2021

CONTENTS

Executive Summary	 1

Nigerian Domestic and Foreign Debt - Q3 2020

Nigeria's Total Public Debt Portfolio As At September 30, 2020	2
Federal Government Domestic Debt Stock By Instrument As At September 30, 2020	5
Domestic Debt Service For Third Quarter, 2020	8
External Debt Stock By Type	11
Actual External Debt Service Payments July - September, 2020 In Thousands Of Usd	13
Methodology	25
Appendix ·····	26

Acknowledgements/Contacts	31

EXECUTIVE SUMMARY

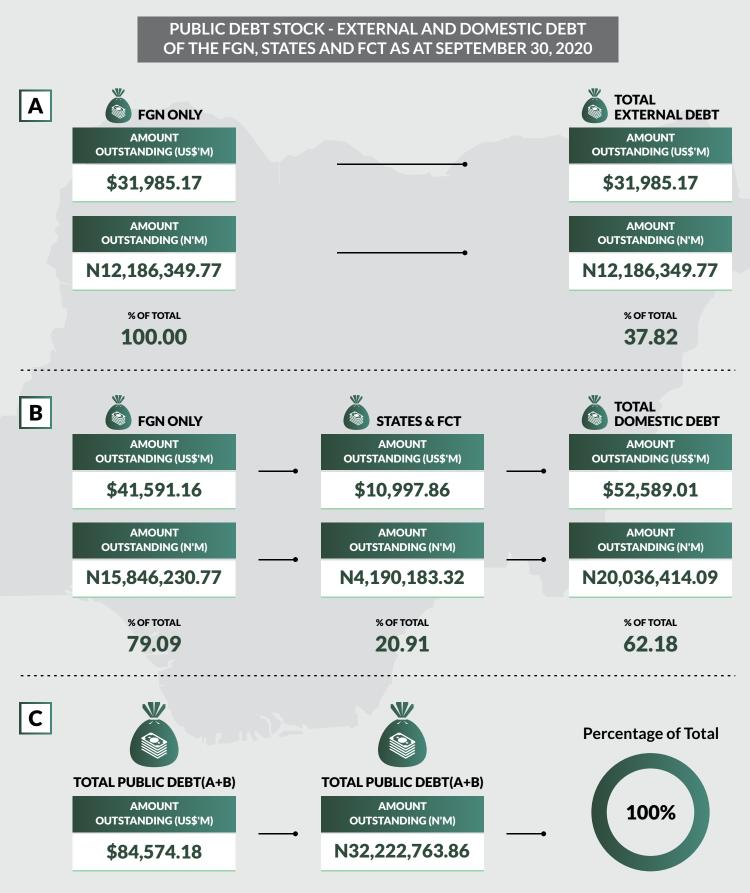
Nigerian States and Federal Debt Stock data as of 30th September 2020 reflected that the country's total public debt portfolio stood at N32.22trn.

Nigeria's total public debt showed that N12.19trn or 37.82% of the debt was external while N20.04trn or 62.18% of the debt was domestic.

Further disaggregation of Nigeria's foreign debt showed that \$16.74bn of the debt was multilateral; \$502.38m was bilateral (AFD) and another \$3.26bn bilateral from the Exim Bank of China, JICA, India, and KFW while \$11.17bn was commercial which are Eurobonds and Diaspora Bonds.

NIGERIA'S TOTAL PUBLIC DEBT PORTFOLIO AS AT SEPTEMBER 30, 2020



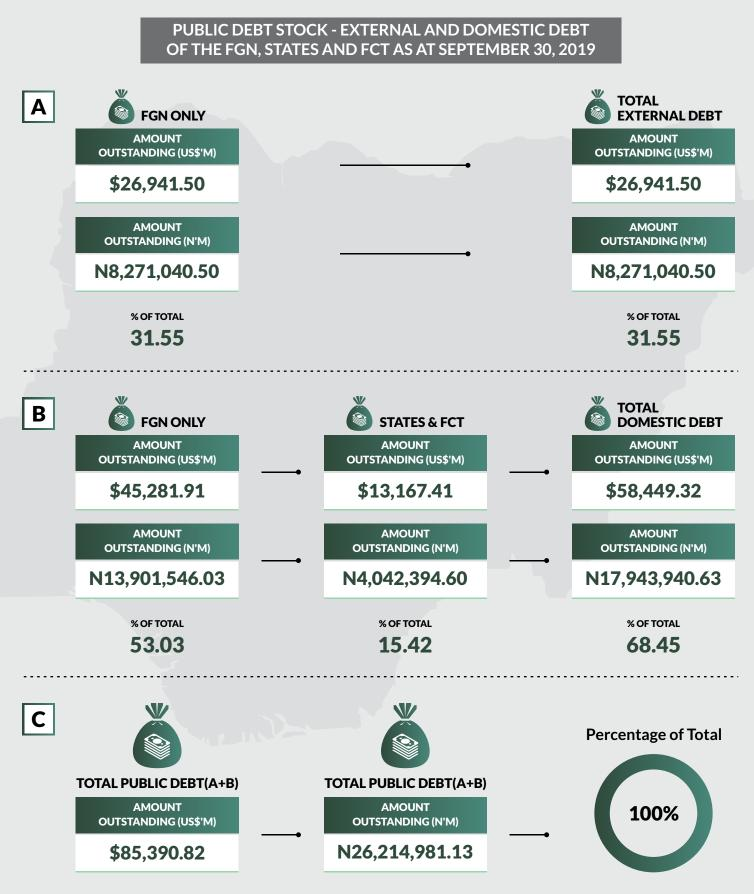


Important Notes:

1. CBN Official Exchange Rate of US\$1 to NGN361 as at June 30, 2020 was used in converting the Domestic Debts to USD.

NIGERIA'S TOTAL PUBLIC DEBT PORTFOLIO AS AT SEPTEMBER 30, 2020



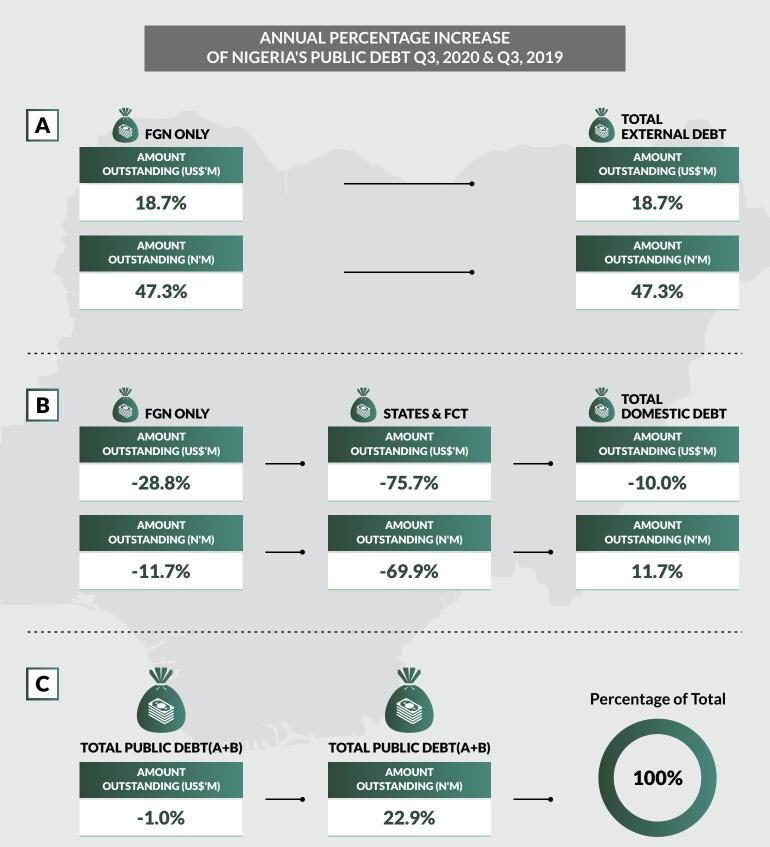


Important Notes:

1. CBN Official Exchange Rate of US\$1 to NGN361 as at June 30, 2020 was used in converting the Domestic Debts to USD.

NIGERIA'S TOTAL PUBLIC DEBT PORTFOLIO AS AT SEPTEMBER 30, 2020





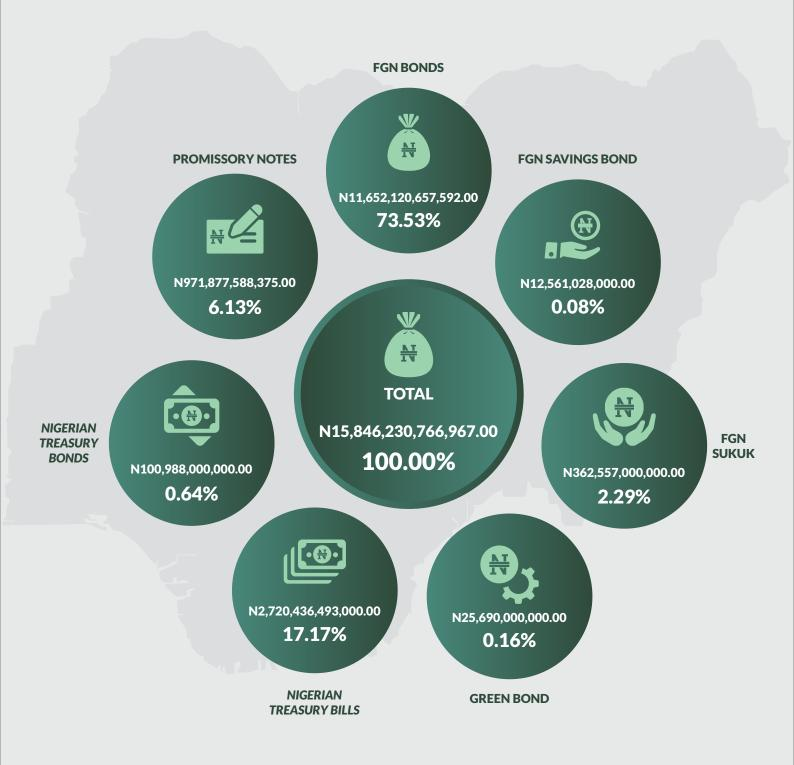
Important Notes:

1. CBN Official Exchange Rate of US\$1 to NGN361 as at June 30, 2020 was used in converting the Domestic Debts to USD.

FEDERAL GOVERNMENT DOMESTIC DEBT STOCK BY INSTRUMENT AS AT SEPTEMBER 30, 2020



DOMESTIC DEBT STOCK BY INSTRUMENT AS AT SEPTEMBER 30, 2020

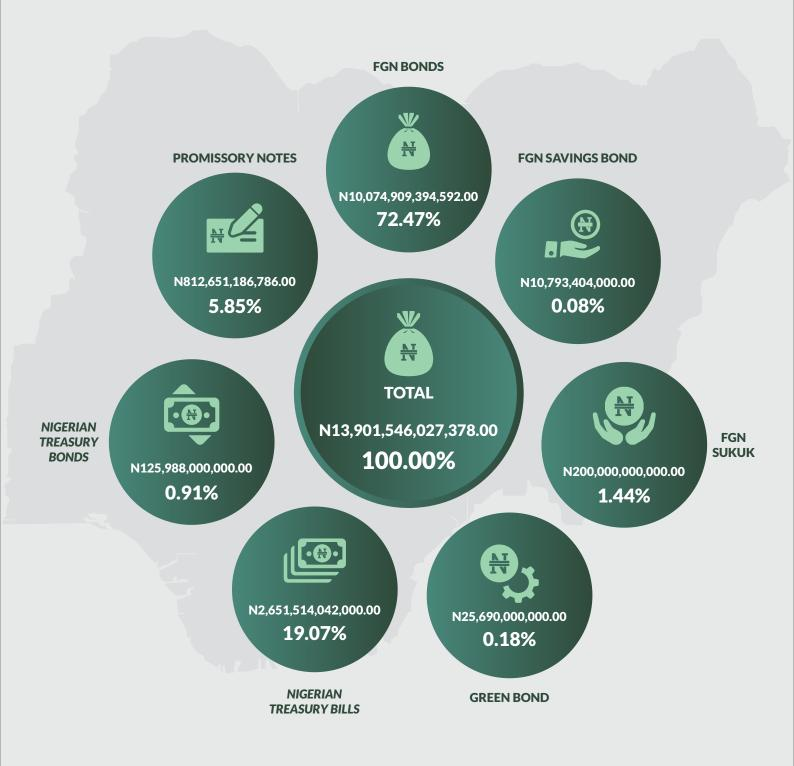


N.B: FIGURES ARE PROVISIONAL SUBJECT TO RECONCILIATION

FEDERAL GOVERNMENT DOMESTIC DEBT STOCK BY INSTRUMENT AS AT SEPTEMBER 30, 2020



DOMESTIC DEBT STOCK BY INSTRUMENT AS AT SEPTEMBER 30, 2019



N.B: FIGURES ARE PROVISIONAL SUBJECT TO RECONCILIATION

6

FEDERAL GOVERNMENT DOMESTIC DEBT STOCK BY INSTRUMENT AS AT SEPTEMBER 30, 2020



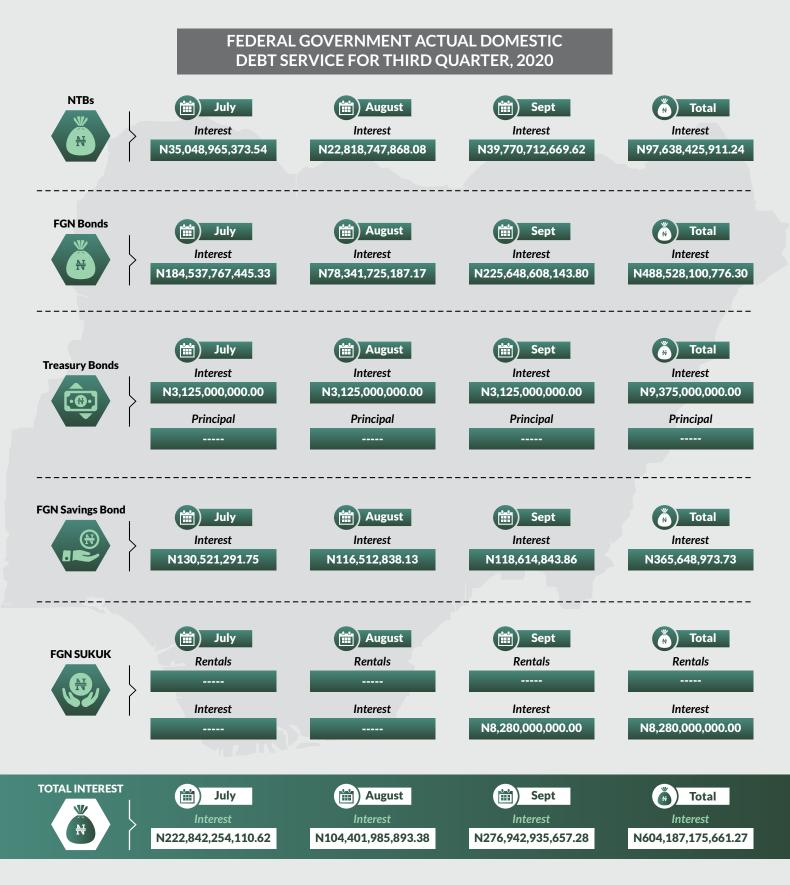
DEBT INSTRUMENTS GROWTH RATE BETWEEN Q3 2020 AND Q3 2019 **FGN BONDS** AT IN **PROMISSORY NOTES FGN SAVINGS BOND** 15.65% 16.38% 19.59% TOTAL NIGERIAN FGN 13.99% TREASURY **SUKUK** BONDS -19.84% 81.28% 2.60% 0.00% NIGERIAN **GREEN BOND TREASURY BILLS**

N.B: FIGURES ARE PROVISIONAL SUBJECT TO RECONCILIATION

7

DOMESTIC DEBT SERVICE FOR THIRD QUARTER, 2020





NOTES:

(I) TOTAL DOMESTIC DEBT SERVICE ARE PROVISIONAL SUBJECT TO RECONCILATION AND SIGN-OFF WITH THE CBN & OAGF

DOMESTIC DEBT SERVICE FOR THIRD QUARTER, 2020



FEDERAL GOVERNMENT ACTUAL DOMESTIC **DEBT SERVICE FOR SECOND QUARTER, 2020** NTBs April 🛗) May Total 🛗) June Interest Interest Interest Interest M N43,626,253,332.92 N25,970,431,060.35 N5,856,405,366.18 N11,799,416,906.39 **FGN Bonds** April Total May June ШŤ) Interest Interest Interest Interest N202,191,929,521.11 N31,886,342,240.96 N234,078,271,762.07 April Total May 🛗) June тŤ ĔĔ. **Treasury Bonds** Interest Interest Interest Interest ----------_____ A. Principal Principal Principal Principal N25,000,000,000.00 N2500000000 **FGN Savings Bond** April June Total May ŤŤ) ŤŤ Interest Interest Interest Interest N425,296,211.07 N162,049,612.61 N131,339,036.76 N131,907,561.70 🛗) April 👗) Total 🛗) May 🛗) June **FGN SUKUK** Rentals Rentals Rentals Rentals -----Interest Interest Interest Interest N7,871,971,382.59 N7,871,971,382.59 FGN Green Bond Total April May 🛗) June ₩) Interest Interest Interest Interest N1,808,423,210.29 N1,808,423,210.29 **TOTAL INTEREST** April May **m** June Total Interest Interest Interest N228,324,410,194.07 N37,874,086,643.90 N46,611,719,060.97 N312,810,215,898.94

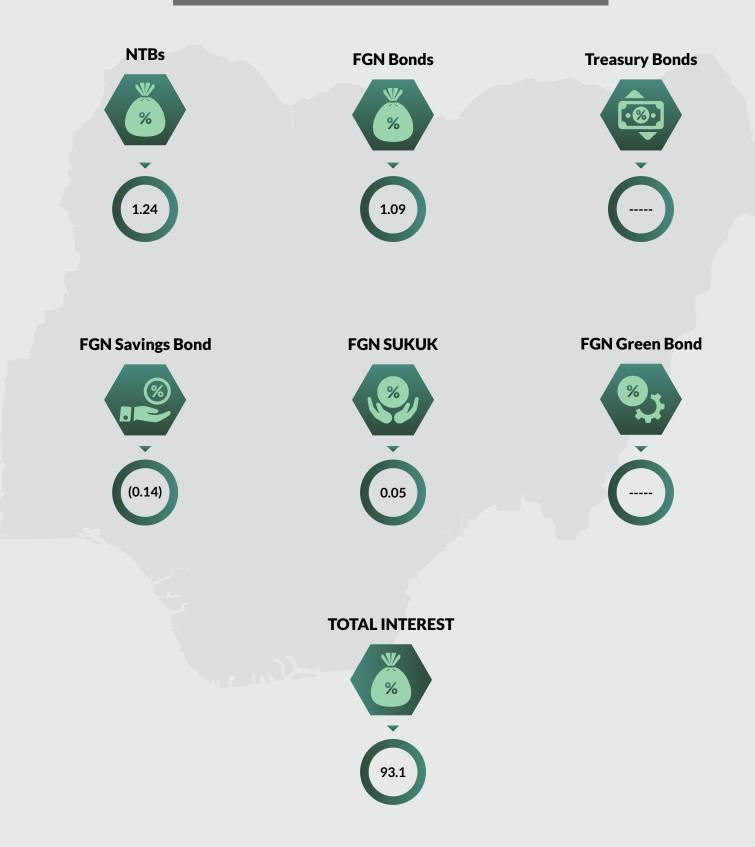
NOTES:

(I) TOTAL DOMESTIC DEBT SERVICE ARE PROVISIONAL SUBJECT TO RECONCILATION AND SIGN-OFF WITH THE CBN & OAGF

DOMESTIC DEBT SERVICE FOR THIRD QUARTER, 2020

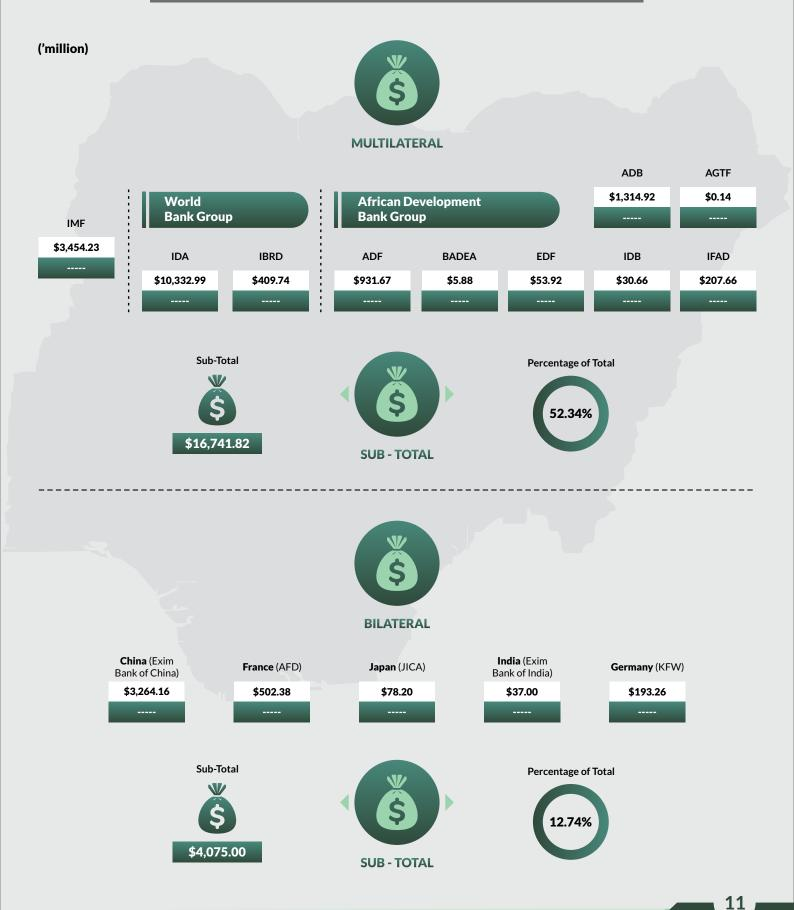


PERCENTAGE CHANGE OF INTEREST PAYMENT IN DOMESTIC DEBT SERVICE Q3, 2020 & Q2, 2020

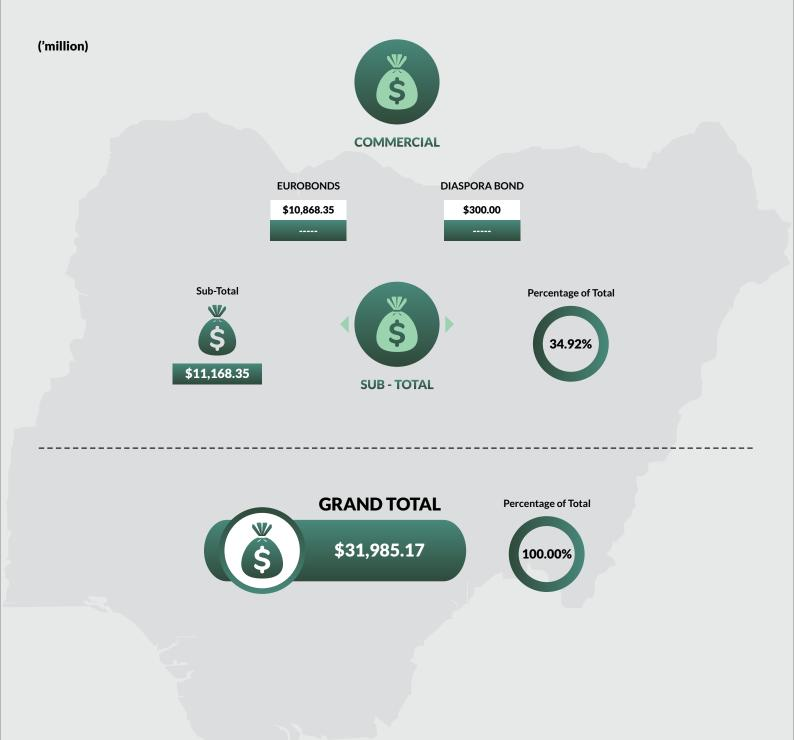




NIGERIA'S EXTERNAL DEBT STOCK AS AT SEPTEMBER 30, 2020

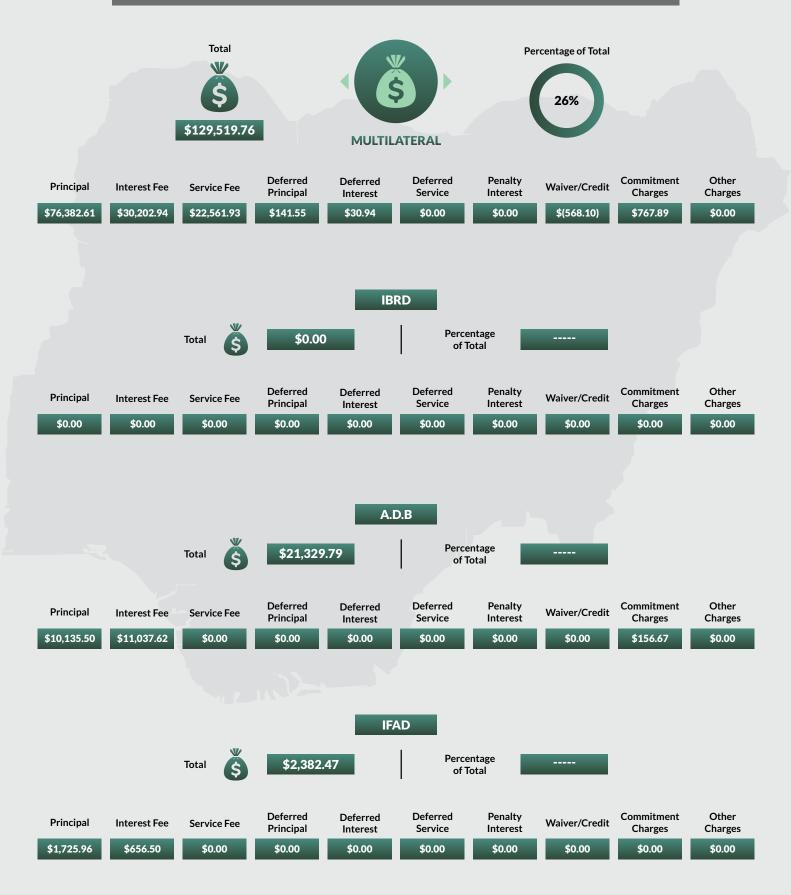




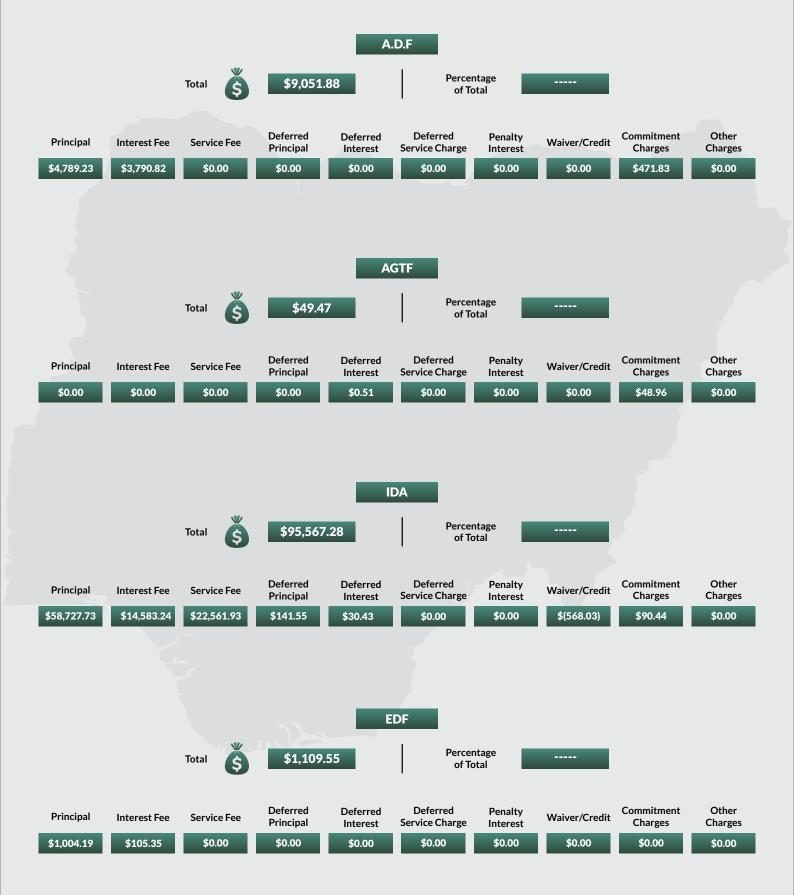




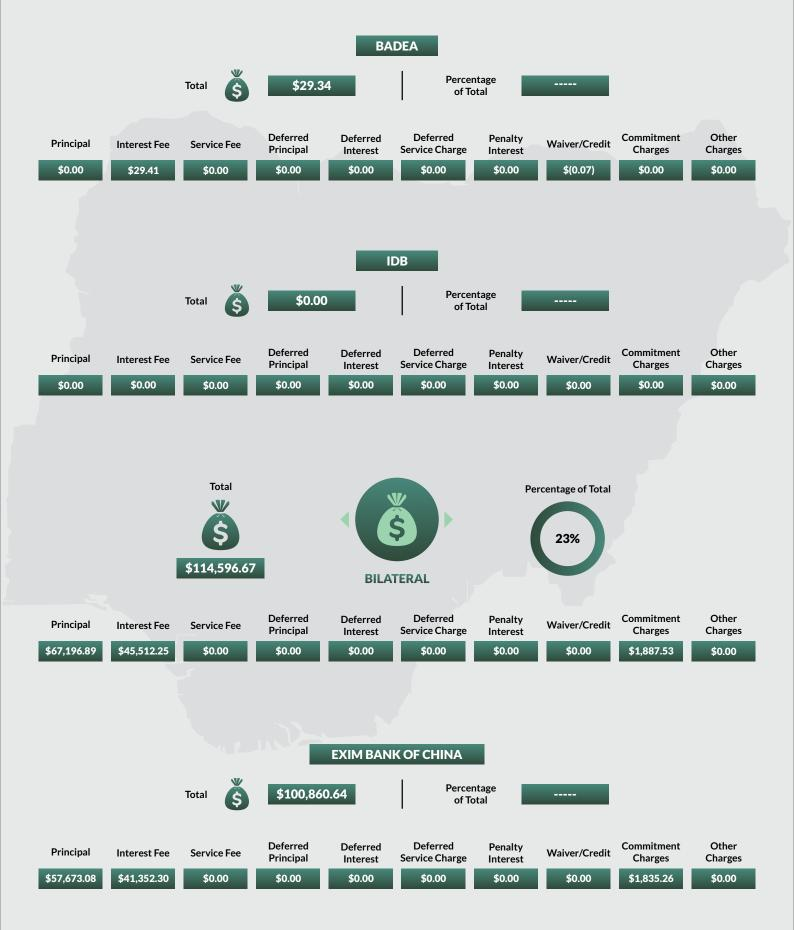
ACTUAL EXTERNAL DEBT SERVICE PAYMENTS JULY - SEPTEMBER, 2020



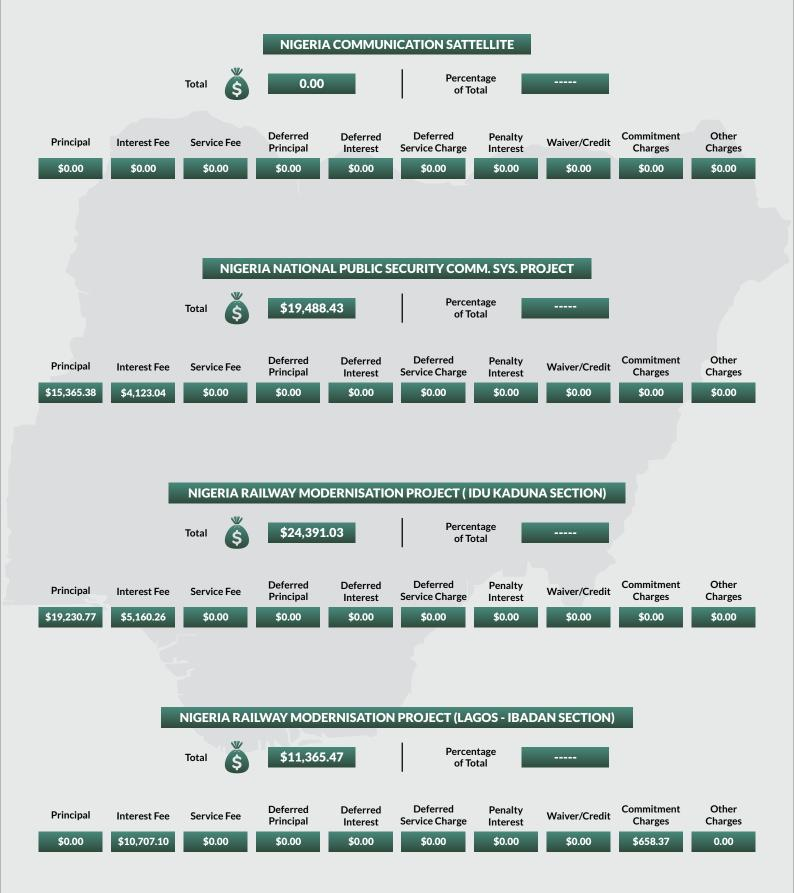




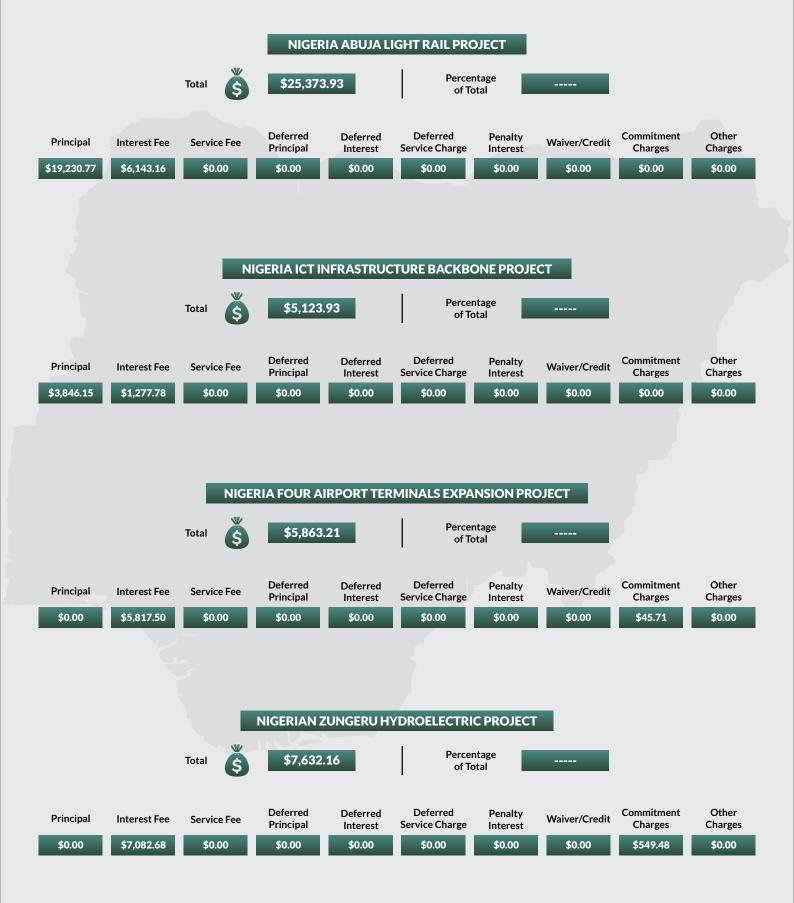




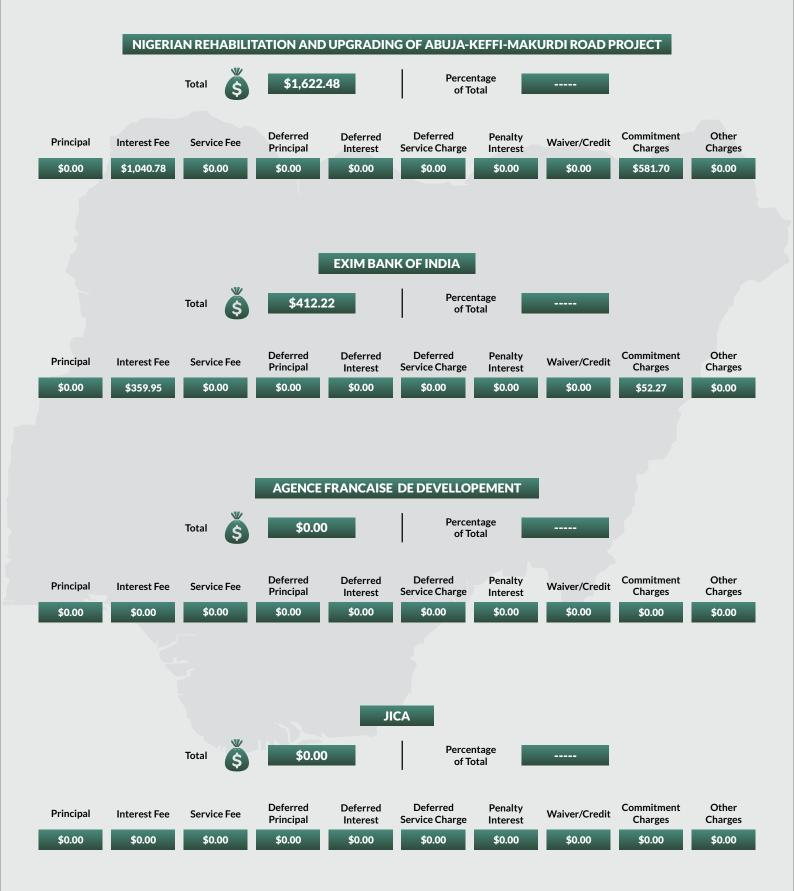




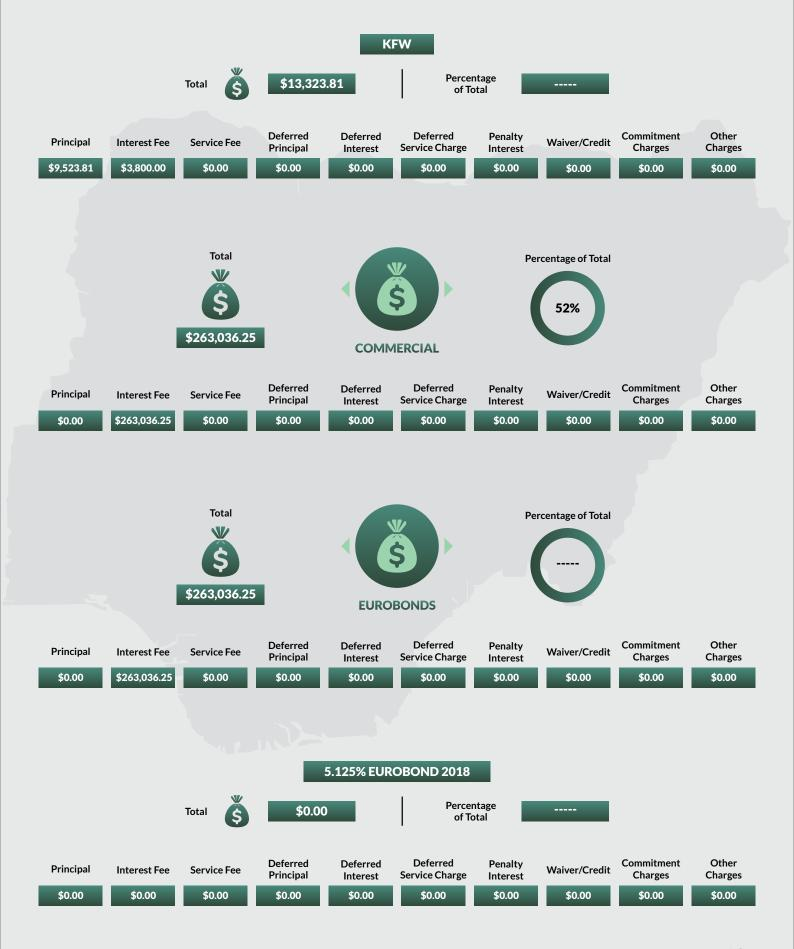




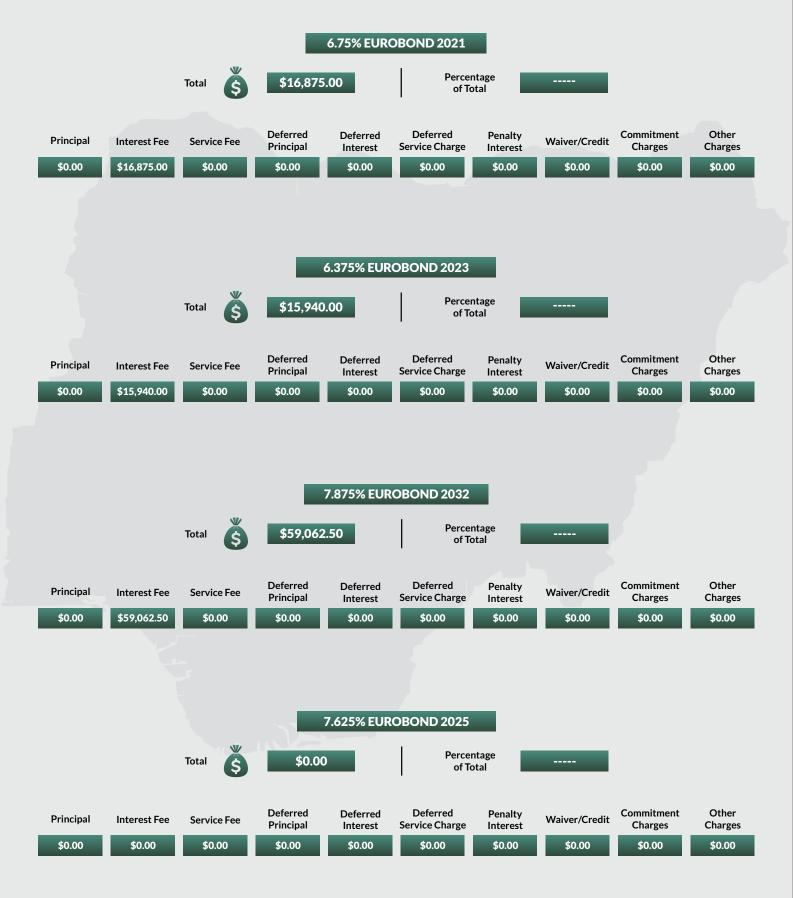




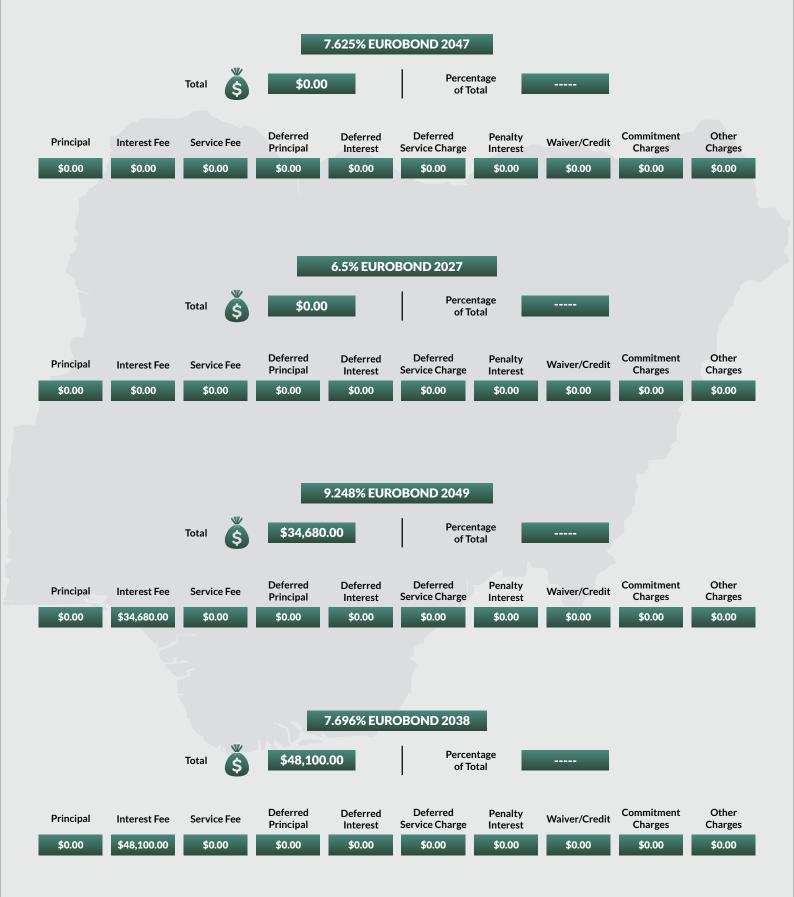




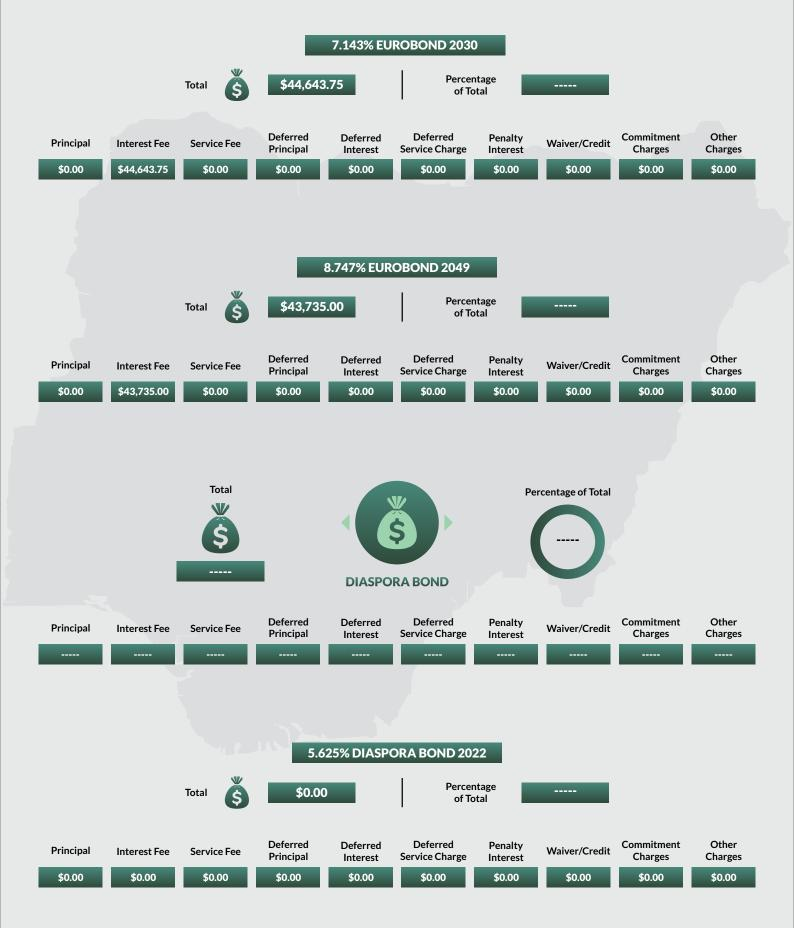




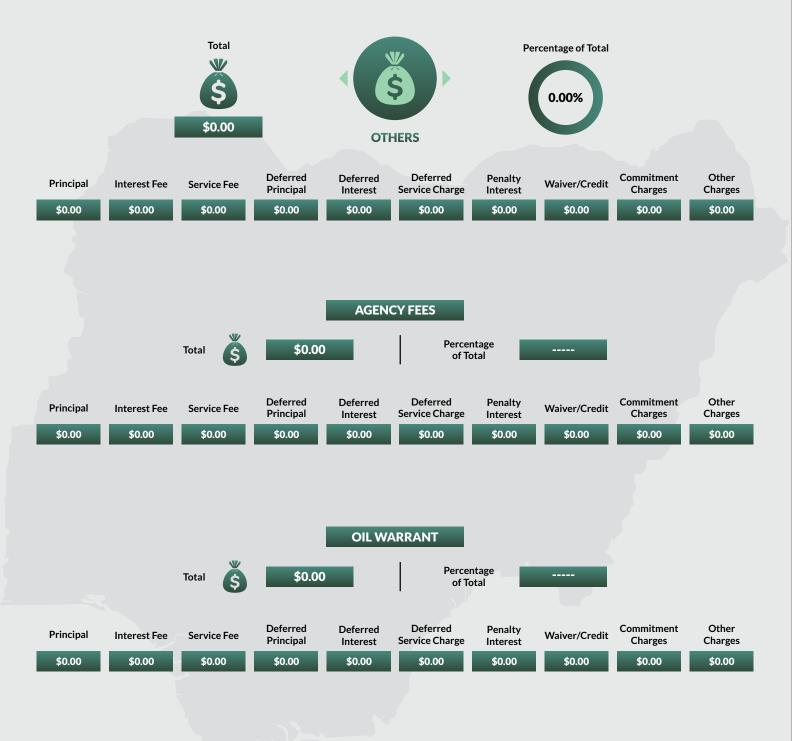














		Total		Š	Percentage	al	
\$	\$507	,152.68		TOTAL			
Principal		Interest Fee		Service Fee	Deferred Principal		Deferred Interest
\$143,579.50		\$338,751.44		\$22,561.93	\$141.55		\$30.94
			-				
Deferred Service		Penalty Interest		Waiver/Credit	Commitment Charges		Other Charges
\$0.00		\$0.00		\$(568.10)	\$2,655.43		\$0.00

METHODOLOGY

Data is supplied administratively by the Debt Management Office, Nigeria and verified and validated by the National Bureau of Statistics, Nigeria.

NIGERIA'S TOTAL PUBLIC DEBT PORTFOLIO AS AT SEPTEMBER 30, 2020												Percentage of Nigeria's
Public Debt Stock - External and Domestic Debt of the FGN, States and FCT as at September 30, 2020						Publi	c Debt Stock - External an at S	Public Del	of Nigeria's ot Q3, 2020 & , 2019			
	Debt Category	Amount Outstanding (US\$'M)	Amount Outstanding (N'M)	% of Total			Debt Category	Amount Outstanding (US\$'M)	Amount Outstanding (N'M)	% of Total	USD	NGN
A.	Total External Debt	31,985.17	12,186,349.77	37.82%		A.	Total External Debt	26,941.50	8,271,040.50	31.55%	18.7%	47.3%
	FGN Only	31,985.17	12,186,349.77	100.00%			FGN Only	26,941.50	8,271,040.50	31.55%	18.7%	47.3%
В.	Total Domestic Debt	52,589.01	20,036,414.09	62.18%		B.	Total Domestic Debt	58,449.32	17,943,940.63	68.45%	-10.0%	11.7%
	FGN Only	41,591.16	15,846,230.77	79.09%			FGN Only	45,281.91	13,901,546.03	53.03%	-28.8%	-11.7%
	States & FCT	10,997.86	4,190,183.32	20.91%			States & FCT	13,167.41	4,042,394.60	15.42%	-75.7%	-69.9%
C.	Total Public Debt(A+B)	84,574.18	32,222,763.86	100%		C.	Total Public Debt(A+B)	85,390.82	26,214,981.13	100%	-1.0%	22.9%

	ent Domestic Debt St s at September 30, 20	•	Federal Govern Instrument	Debt Instruments growth rate		
Instruments	Amounts in Naira	% Share of each Debt Instrument	Instruments	Amounts in Naira	% Share of each Debt Instrument	between Q 2020 and Q 2019
FGN Bonds	11,652,120,657,592.00	73.53%	FGN Bonds	10,074,909,394,592.00	72.47%	15.65%
FGN Savings Bond	12,561,028,000.00	0.08%	FGN Savings Bond	10,793,404,000.00	0.08%	16.38%
FGN Sukuk	362,557,000,000.00	2.29%	FGN Sukuk	200,000,000,000.00	1.44%	81.28%
Green Bond	25,690,000,000.00	0.16%	Green Bond	25,690,000,000.00	0.18%	0.00%
Nigerian Treasury Bills	2,720,436,493,000.00	17.17%	Nigerian Treasury Bills	2,651,514,042,000.00	19.07%	2.60%
Nigerian Treasury Bonds	100,988,000,000.00	0.64%	Nigerian Treasury Bonds	125,988,000,000.00	0.91%	-19.84%
Promissory Notes	971,877,588,375.00	6.13%	Promissory Notes	812,651,186,786.00	5.85%	19.59%
TOTAL	15,846,230,766,967.00	100.00%	TOTAL	13,901,546,027,378.00	100.00	13.99%
N.B: FIGURES ARE PROVIS	IONAL SUBJECT TO RECOM	CILIATION				

Federal Governme	nt Actual Domestic [Debt Service for Thi	rd Quarter, 2020			Federal Governme	nt Actual Domestic	Debt Service for S	econd Quarter, 20	020	% Change of Interest
(Amount in Naira)					(Amount in Naira)					Payment in Domestic Debt Service Q3,	
Instruments	JULY	AUGUST	SEPTEMBER	Total		Instruments	April	Мау	June	Total	2020 & Q2, 2020
NTBs						NTBs					
Interest	35,048,965,373.54	22,818,747,868.08	39,770,712,669.62	97,638,425,911.24		Interest	25,970,431,060.35	5,856,405,366.18	11,799,416,906.39	43,626,253,332.92	1.24
Federal Govt. Bonds						Federal Govt. Bonds				-	-
Interest	184,537,767,445.33	78,341,725,187.17	225,648,608,143.80	488,528,100,776.30		Interest	202,191,929,521.11	31,886,342,240.96		234,078,271,762.07	1.09
Treasury Bonds						Treasury Bonds				-	-
Interest	3,125,000,000.00	3,125,000,000.00	3,125,000,000.00	9,375,000,000.00		Interest				-	-
Principal						Principal			2500000000	25,000,000,000.00	-
FGNSB						FGNSB				-	
Interest	130,521,291.75	116,512,838.13	118,614,843.86	365,648,973.73		Interest	162,049,612.61	131,339,036.76	131,907,561.70	425,296,211.07	(0.14)
FGN Sukuk	-	-	-	-		FGN Sukuk	-	-	-	-	
Rentals						Rentals			-	-	-
Interest			8,280,000,000.00	8,280,000,000.00		Interest			7,871,971,382.59	7,871,971,382.59	0.05
TOTAL INTEREST	222,842,254,110.62	104,401,985,893.38	276,942,935,657.28	604,187,175,661.27		FGN Green Bond	-	-	-	-	
						Interest	-	-	1,808,423,210.29	1,808,423,210.29	-
						TOTAL INTEREST	228,324,410,194.07	37,874,086,643.90	46,611,719,060.97	312,810,215,898.94	93.1%
NOTE: (I) TOTAL DOM	1ESTIC DEBT SERVICE A	RE PROVISIONAL SUB	JECT TO RECONCILATI	ON AND SIGN-OFF W	ΙТΗ Ί	THE CBN & OAGF					

Nigeria's External Debt Stock as at Septer	mber 30, 2020			
in Millions of USD				
Category	Outstanding Debt	Percentage of Total		
MULTILATERAL				
International Monetary Fund	3,454.23			
World Bank Group				
International Development Association	10,332.99			
Int'l Bank for Reconstruction and Devpt.	409.74			
African Development Bank Group				
African Development Bank	1,314.92			
Africa Growing Together Fund	0.14			
African Development Fund	931.67			
Arab Bank for Economic Development in Africa	5.88			
European Development Fund	53.92			
Islamic Development Bank	30.66			
Int'l Fund For Agricultural Development	207.66			
SUB-TOTAL	16,741.82	52.34%		
BILATERAL				
China (Exim Bank of China)	3,264.16			
France (Agence Francaise Development)	502.38			
Japan (Japan International Cooperation Agency)	78.20			
India (Exim Bank of India)	37.00			
Germany (Kreditanstalt Fur Wiederaufbua)	193.26			
SUB-TOTAL	4,075.00	12.74%		
COMMERCIAL	1,07 3.00			
Eurobonds	10,868.35			
Diaspora Bond	300.00			
SUB-TOTAL	11,168.35	34.92%		
GRAND TOTAL	31,985.17	100.00%		

ACTUAL EXTERNAL DEBT SERVICE PAYMENTS JULY - SEPTEMBER, 2020

IN THOUSANDS OF USD

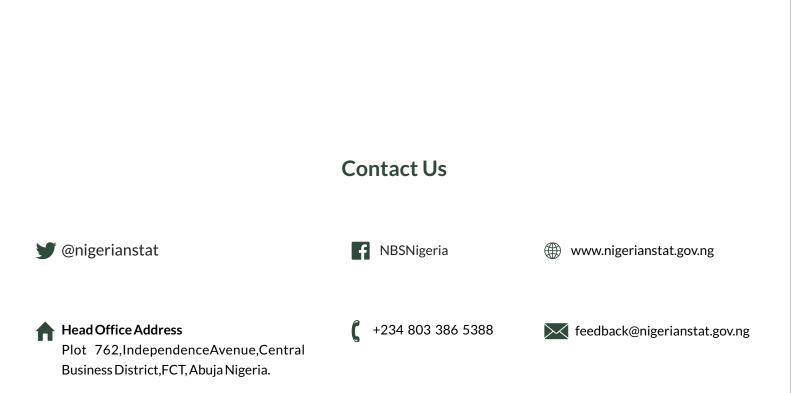
IN THOUSANDS OF USD												
CATEGORY		Interest	Service	Deferred	Deferred		Penalty	Waiver/	Commitment	Other		Percentage
	Principal	Fee	Fee	Principal	Interest	Service	Interest	Credit	Charges	Charges	Total	of Total
MULTILATERAL	76,382.61	30,202.94	22,561.93	141.55	30.94	0.00	0.00	(568.10)	767.89	0.00	129,519.76	26%
Int'l Bank for Reconstruction and Devpt.	0.00	0.00	0.00	0.00	0.00	0.00	0.00	0.00	0.00	0.00	0.00	
African Development Bank	10,135.50	11,037.62	0.00	0.00	0.00	0.00	0.00	0.00	156.67	0.00	21,329.79	
Int'l Fund For Agricultural Development	1,725.96	656.50	0.00	0.00	0.00	0.00	0.00	0.00	0.00	0.00	2,382.47	
African Development Fund	4,789.23	3,790.82	0.00	0.00	0.00	0.00	0.00	0.00	471.83	0.00	9,051.88	
Africa Growing Together Fund	0.00	0.00	0.00	0.00	0.51	0.00	0.00	0.00	48.96	0.00	49.47	
International Development Association	58,727.73	14,583.24	22,561.93	141.55	30.43	0.00	0.00	(568.03)	90.44	0.00	95,567.28	
European Development Fund	1,004.19	105.35	0.00	0.00	0.00	0.00	0.00	0.00	0.00	0.00	1,109.55	
Arab Bank for Economic Development in Africa	0.00	29.41	0.00	0.00	0.00	0.00	0.00	(0.07)	0.00	0.00	29.34	
Islamic Development Bank	0.00	0.00	0.00	0.00	0.00	0.00	0.00	0.00	0.00	0.00	0.00	
BILATERAL	67,196.89	45,512.25	0.00	0.00	0.00	0.00	0.00	0.00	1,887.53	0.00	114,596.67	23%
EXIM BANK OF CHINA	57,673.08	41,352.30	0.00	0.00	0.00	0.00	0.00	0.00	1,835.26	0.00	100,860.64	
Nigeria Communication Sattellite	0.00	0.00	0.00	0.00	0.00	0.00	0.00	0.00	0.00	0.00	0.00	
Nigeria National Public Security Comm. Sys. Project	15,365.38	4,123.04	0.00	0.00	0.00	0.00	0.00	0.00	0.00	0.00	19,488.43	
Nigeria Railway Modernisation Project (Idu- Kaduna)	19,230.77	5,160.26	0.00	0.00	0.00	0.00	0.00	0.00	0.00	0.00	24,391.03	
Nigeria Railway Modernisation Project (Lagos- Ibadan)	0.00	10,707.10	0.00	0.00	0.00	0.00	0.00	0.00	658.37	0.00	11,365.47	
Nigeria Abuja Light Rail Project	19,230.77	6,143.16	0.00	0.00	0.00	0.00	0.00	0.00	0.00	0.00	25,373.93	
Nigeria ICT Infrastructure Backbone Project	3,846.15	1,277.78	0.00	0.00	0.00	0.00	0.00	0.00	0.00	0.00	5,123.93	
Nigeria Four Airport Terminals Expansion Proj	0.00	5,817.50	0.00	0.00	0.00	0.00	0.00	0.00	45.71	0.00	5,863.21	
Nigerian Zungeru Hydroelectric Project	0.00	7,082.68	0.00	0.00	0.00	0.00	0.00	0.00	549.48	0.00	7,632.16	
Nigerian Rehabilitation and Upgrading of Abuja- Keffi-Makurdi Road Proiect	0.00	1,040.78	0.00	0.00	0.00	0.00	0.00	0.00	581.70	0.00	1,622.48	
Exim Bank of India	0.00	359.95	0.00	0.00	0.00	0.00	0.00	0.00	52.27	0.00	412.22	
Agence Francaise De Devellopement	0.00	0.00	0.00	0.00	0.00	0.00	0.00	0.00	0.00	0.00	0.00	
Japan International Cooperation Agency	0.00	0.00	0.00	0.00	0.00	0.00	0.00	0.00	0.00	0.00	0.00	
Kreditanstalt Fur Wiederaufbua	9,523.81	3,800.00	0.00	0.00	0.00	0.00	0.00	0.00	0.00	0.00	13,323.81	
COMMERCIAL	0.00	263,036.25	0.00	0.00	0.00	0.00	0.00	0.00	0.00	0.00	263,036.25	52%
Eurobond	0.00	263,036.25	0.00	0.00	0.00	0.00	0.00	0.00	0.00	0.00	263,036.25	
5.125% Eurobond 2018	0.00	0.00	0.00	0.00	0.00	0.00	0.00	0.00	0.00	0.00	0.00	
6.75% Eurobond 2021	0.00	16,875.00	0.00	0.00	0.00	0.00	0.00	0.00	0.00	0.00	16,875.00	
6.375% Eurobond 2023	0.00	15,940.00	0.00	0.00	0.00	0.00	0.00	0.00	0.00	0.00	15,940.00	
7.875% Eurobond 2032	0.00	59,062.50	0.00	0.00	0.00	0.00	0.00	0.00	0.00	0.00	59,062.50	
7.625% Eurobond 2025	0.00	0.00	0.00	0.00	0.00	0.00	0.00	0.00	0.00	0.00	0.00	
7.625% Eurobond 2047	0.00	0.00	0.00	0.00	0.00	0.00	0.00	0.00	0.00	0.00	0.00	
6.5% Eurobond 2027	0.00	0.00	0.00	0.00	0.00	0.00	0.00	0.00	0.00	0.00	0.00	
9.248% Eurobond 2049	0.00	34,680.00	0.00	0.00	0.00	0.00	0.00	0.00	0.00	0.00	34,680.00	
7.696% Eurobond 2038	0.00	48,100.00	0.00	0.00	0.00	0.00	0.00	0.00	0.00	0.00	48,100.00	
7.143% Eurobond 2030	0.00	44,643.75	0.00	0.00	0.00	0.00	0.00	0.00	0.00	0.00	44,643.75	
8.747% Eurobond 2049	0.00	43,735.00	0.00	0.00	0.00	0.00	0.00	0.00	0.00	0.00	43,735.00	
Diaspora Bond												
5.625% Eurobond 2022	0.00	0.00	0.00	0.00	0.00	0.00	0.00	0.00	0.00	0.00	0.00	
OTHERS	0.00	0.00	0.00	0.00	0.00	0.00	0.00	0.00	0.00	0.00	0.00	0%
Agency Fees	0.00	0.00	0.00	0.00	0.00	0.00	0.00	0.00	0.00	0.00	0.00	
Oil Warrant	0.00	0.00	0.00	0.00	0.00	0.00	0.00	0.00	0.00	0.00	0.00	
TOTAL	143,579.50	338,751.44	22,561.93	141.55	30.94	0.00	0.00	(568.10)	2,655.43	0.00	507,152.68	

ACKNOWLEDGEMENTS/CONTACTS

Acknowledgements

proshare

We acknowledge the contributions of our strategic partner Debt Management Office, Nigeria and our technical partner, Proshare in the design, concept and production of this publication.



DEBT MANAGEMENT OFFICE NIGERIA